



H0511

Tool Holder for CDN Station



This manual corresponds to the following reference:

0030511

Packing List

The following items are included:







M3x6 1 unit

Tool Holder for CDN 1 unit

Set Screw* DIN 913 M3x3 1 unit

Set Screw* DIN 913



Manual..... 1 unit

Ref. 0031092

* The enclosed set screws are spare parts to fix the holder to the station in case the set screw of the station is lost. Both screw length are suitable. Choose the one that suits you best.

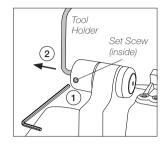
Features

H0511 Tool Holder works with CDN Compact Stations and supports NT115 Nano Handles. It detects whether the tool is inserted in it and activates Sleep and Hibernation Modes.

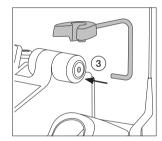


Replacing the Tool Holder

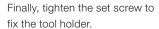
First disassemble the tool holder by loosening the set screw (1). Remove the tool holder (2) and replace it with the new one.

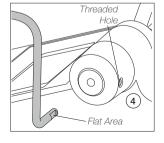


Insert the new tool holder bar into the slot on the station (3) in vertical position and as far as it will go.



Note: The flat area on the tool holder bar must align with the threaded hole (4) on the back of the station.





Specifications

H0511

Tool Holder for CDN Station

Ref.: 0030511

- Total Net Weight: 33 a / 0.073 lb

- Package Dimensions / Weight: 41 x 56 x 92 mm / 47 g

 $(L \times W \times H)$ 1.61 x 2.20 x 3.62 in / 0.104 lb

Complies with CE standards.



Warranty

JBC's 2 year warranty covers this equipment against all manufacturing defects. including the replacement of defective parts and labour.

Warranty does not cover product wear or misuse.

In order for the warranty to be valid, equipment must be returned, postage paid, to the dealer where it was purchased.



This product should not be thrown in the garbage.

In accordance with the European directive 2012/19/EU, electronic equipment at the end of its life must be collected and returned to an authorized recycling facility.









www.jbctools.com