



# Index

Most Efficient Soldering System
Bigger is better
Factors limiting tip life
Tip Cleaning Systems
C115 Cartridge Range for NT115, AN115 and NP115 Nano Tools
C120 Cartridge Range for PA120 and AM120 Micro Tweezers
C210 Cartridge Range for T210, B·100 and B·500 Handles
C245 Cartridge Range for T245 General Purpose Handles
C245L Longer Cartridge Range for T245 General Purpose Handles
C245E Extended Tip Life Cartridge Range for T245 General Purpose Handles
C250 Cartridge Range for ALE250 Auto-Feed Iron and AP250 Solder Feed Iron
C250E Extended Tip Life Cartridge Range for ALE250 Auto-Feed Iron and AP250 Solder Feed Iron
C420 Cartridge Range for AT420 and HT420 Thermal Tweezers
C470 Cartridge Range for T470 HD Handles and HT470 HD Thermal Tweezers
C360 Tip Range for DS360 Micro Desoldering Iron
C560 Tip Range for DR560 Desoldering Iron
W140 Blade Cartridge Range for WS140 Precision High-Temperature Wire Stripper Tweezers
W440 Blade Cartridge Range for WS440 High-Temperature Wire Stripper Tweezers



# A global organization at your service

JBC is a global company with a distributor network spanning 5 continents that guarantees a solid commercial organization with quick and efficient service.

# The power of experience

More than 90 years of experience have placed JBC at the technological forefront of tools for soldering and rework operations in electronics. Innovation, efficiency and reliability are the key features of a wide range of products which have been designed to satisfy the most demanding requirements of professionals.

# High technology, superior quality

Product perfection is one of the main objectives of JBC's improvement and development program.

The R&D department has created the most innovative soldering technologies, which JBC is proud to present in this catalogue.

# **CE ESD** safe

All JBC products comply with CE standards and ESD recommendations.

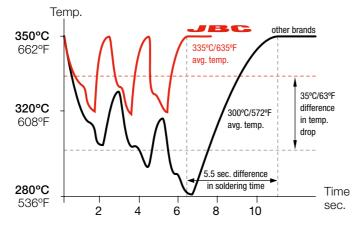


# **JBC** Technology

# Most Efficient Soldering System

JBC Stations work with JBC Most Efficient Soldering System, which **recovers tip temperature extremely quickly**. This increases work efficiency and allows the user to work with lower temperatures.

# Efficient Temperature Control Comparative process of 3 solder joints



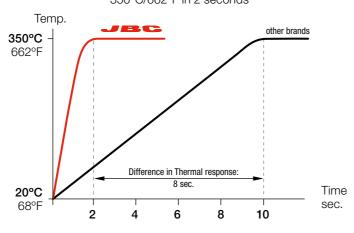
Tips with JBC Technology only drop 30°C (54°F) where others drop as much as 70°C (126°F).



# **Productivity**

Short tip-to-sensor distance ensures extremely quick temperature recovery and an accurate control.

# Heating System Principles 350°C/662°F in 2 seconds



# This graph compares JBC C210 Cartridge Range to the equivalent cartridges of the best competitor.

# Intelligent Heat Management

Thanks to automatic detection of the tool in the stand, JBC Soldering & Rework Stations allow the tools to enter **Sleep & Hibernation Modes** when not being used. As a result, tip life lasts up to 5 times longer.

# Sleep Mode

Sleep Mode automatically lowers tip temperature below the solder melting point when the tool rests in the stand. It prevents the dissolution of the iron tip coating into molten solder.

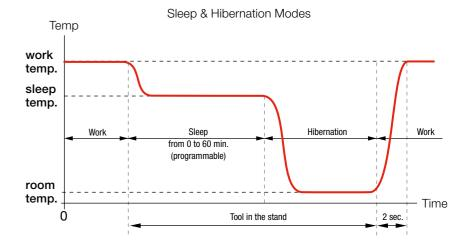
### **Hibernation Mode**

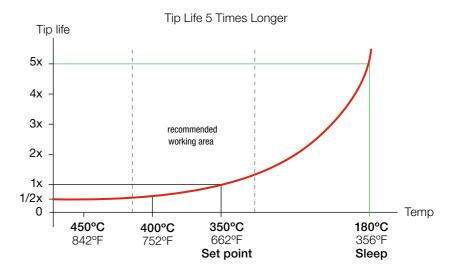
After a configurable period of tool inactivity in the stand, the tool enters Hibernation Mode.

It cuts off the power supply making the tip reach room temperature, thus preventing oxidation and saving energy.

# Longer Tip life

Tip life increases exponentially by using lower temperatures as shown. Using Sleep Mode, the temperature is further reduced, which multiplies tip life by 5.





# Cartridges with long life & extended tip life

The essential part of the soldering iron is the tip. Therefore, JBC has over 500 cartridge models of different shapes and sizes to choose from, depending on each application.

JBC has developed the most advanced technology based on the following principles:



# Excellent Heat Transfer

The compact element reduces thermal barriers.

# Instantaneous Heating

A fully-integrated thermal sensor in the heater ensures quick temperature recovery.

### Great Durability

The intelligent algorithm control program extends tip life.

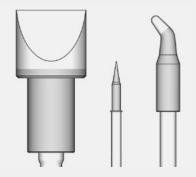


When you start working do not forget:

# Bigger is better

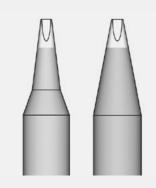
The bigger the solder tip, the better the thermal transfer. Select the tip that has the greatest contact area.

# Over 500 tips of different sizes, shapes and power



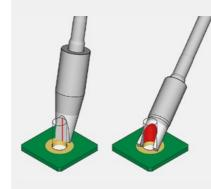
JBC Cartridges range from models for precision work to high power requirement applications.

# Geometry Slimness vs Efficiency



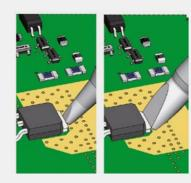
A tip with high-thermal efficiency makes your job up to **40% faster** than a tip with a slimmer geometry.

# Increase the contact surface Tip - Application



The bigger the contact surface that the tip has with the application, the higher the **thermal transfer**.

# Largest mass possible



The more mass the tip has, the more heat is accumulated and the **lower is the temperature drop**.

# Maintain tip surface clean and tinned



Remember that rusty and dirty surfaces reduce **heat transfer** to the solder joint.

(See JBC's cleaning methods on pages 8-9).

# This way you will be able to:

- Work at lower temperatures (350°C / 662°F).
- Obtain better results in less time.
- Improve thermal performance.
- Increase temperature precision.
- Reduce collateral damage (thermal shock on components and PCBs).

# Factors limiting tip life

# Working temperature

The higher the temperature, the greater the oxidation and corrosion. Work with the **lowest possible temperature** and choose the tip with the greatest contact area for each application. **Use thermally efficient tools** and keep tips clean of oxidation.

# **Correct techniques**

Too much pressure on the surface to solder can cause tip or plate breakage. Do not use the tip as a pointed object or a screwdriver. Choose the right temperature and tip shape for each application.

# Iron plate thickness

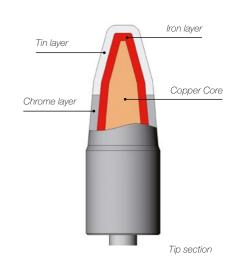
Iron plate wear shortens tip life by hollowing tips out. Do not use mechanical or chemical means to clean the tip. Use the cleaning methods provided by the manufacturer - such as brass wool, automatic tip cleaner or sponges.

### Oxidization

An oxidized soldering iron does neither wet nor transfer heat well (dewetting). The higher the temperature, the greater the risk of oxidation. Always keep tips tinned while not in use and take advantage of JBC Sleep & Hibernation Modes.

# Flux and solder alloy

Too much active flux can cause corrosion. IPC recommends: ROL, REL and ORL. Flux quantity inside small diameter solder wires might not be enough. Provide compatible external flux if necessary.



### Remember:

- Work with the lowest possible temperature.
- Use thermally efficient tools.
- Choose the right temperature and tip shape for each application.
- IPC recommends: ROL, REL and ORL.
- Always keep tips tinned while not in use.
- Take advantage of JBC Sleep & Hibernation Modes.
- on the surface to solder can cause tip or plate breakage.
- Use the cleaning methods provided by the manufacturer.

l ------



# **Cleaning Systems**

For good thermal transfer, keep the tip tinned thus free from oxides.

# Clean the tip in less than a second



With automatic cleaners you save time and optimize production.

# **CL** Manual Tip Cleaner

A complete cleaning system with splashguard and antisplash membrane to keep the workspace clean and free of solder particles.



# **Cleaning Methods**

# CL6210

### **Brass Wool**

Very effective cleaning method. It leaves a small layer of solder on the tip to prevent oxidation between cleaning and rewetting.



### Sponge

The least harmful cleaning method. Keep the sponge moist with distilled water when working to avoid tip wear.

# Improve heat transfer





A clean tip is always easier to tin, resulting in higher quality solder joints.

# **CLMS** Automatic Junior Tip Cleaner with Fiber Brushes (non-metal)

The ideal partner to any soldering station.

# Two modes of operation

The motorized brushes start by pushing the button or by selecting the continuous mode.



# Save space

You can easily fit the tip cleaner into your workspace thanks to its reduced size.

## **Brushes**

# CL4008

### **Fiber Brushes**

The composition, size and thickness of the fibers ensure the most efficient cleaning and the least damage while cleaning the tip.



# Automatic Tip Cleaners

### **CLMUP**

Automatic Tip Cleaner with Fiber Brushes (non-metal) Perform a thorough and gentle tip cleaning increasing heat transfer and maximizing the soldering quality.

# CLMU

**Automatic Tip Cleaner with Metal Brushes** Perform a thorough and strong cleaning to recover the tip increasing heat transfer. The metal brushes supplied provide a deep cleaning.



### Sensor Mode

The sensor triggers brush rotation when tip approaches and automatically stops when the tip is removed.



# Vertical position

It also features a second position which facilitates vertical tip access.



# Keep your workspace clean The locking mechanism on the brushes makes them fast and easy to replace.

The solder collector tray can be easily emptied.



## **Brushes**

### CL2008 / CL2007

**Fiber Brushes** provide a soft cleaning, especially recommended for regular usage to improve tip life. Supplied with CLMUP.



### CL1008 / CL1007

**Metal Brushes** provide a thorough cleaning to recover the tip, increasing heat transfer Supplied with CLMU.







Our Cartridge Range is steadily growing as we are determined to respond to our clients' specific needs, cooperating closely with them to create the right solution.



# C115 Cartridge Range for NT115, AN115 and NP115 Nano Tools

Ref.	Description	Image and dimensions	Suggested components	Compatible with
C115116	Chisel Cartridge 0.2 x 0.1 mm 0.008 x 0.004 in	(0.197) (0.197	Package 01005, 0201 Very fine pitch 0.4 mm QFP, IC	Stations: NASE, NANE, CDN Tools: NT115, AN115, NP115
C115117	Chisel Cartridge 0.4 x 0.2 mm 0.016 x 0.008 in	(a)	Package 0402 Very fine pitch 0.65 mm QFP, IC	Stations: NASE, NANE, CDN Tools: NT115, AN115, NP115
C115108	Chisel Cartridge 0.6 x 0.3 mm 0.024 x 0.012 in	(2.197) (2.197	Package 0603 PLCC, SO, SOT	Stations: NASE, NANE, CDN Tools: NT115, AN115, NP115
C115125	Chisel Cartridge 1 x 0.2 mm 0.039 x 0.008 in	6 (0.236) (0.236) (0.236) (0.236) (0.236) (0.236) (0.236) (0.236)	Package 0805 Difficult to reach	Stations: NASE, NANE, CDN Tools: NT115, AN115, NP115
C115113	Chisel Cartridge 1 x 0.3 mm 0.039 x 0.012 in	(6.107) (7.197) (8.107	Package 0805 Through-hole	Stations: NASE, NANE, CDN Tools: NT115, AN115, NP115
C115213	Chisel Cartridge 1 x 0.3 S1 mm 0.039 x 0.012 in	5 (0.197) (8.190 × 68000) (8.190 × 68000) (1.190 × 68000)	Package 0805 Through-hole High-thermal performance	Stations: NASE, NANE, CDN Tools: NT115, AN115, NP115
C115221	Chisel Cartridge 1.3 x 0.3 mm 0.051 x 0.012 in	67 (0.197)  (2100 x 15000)  (2100 x 15000)  (2100 x 15000)	Package 0805 Through-hole High-thermal performance	Stations: NASE, NANE, CDN Tools: NT115, AN115, NP115
C115222	Chisel Cartridge 1.6 x 0.3 mm 0.063 x 0.012 in	5 (0.197) (2.100 × x x x x x x x x x x x x x x x x x x	Package 0805 Through-hole High-thermal performance	Stations: NASE, NANE, CDN Tools: NT115, AN115, NP115



# C115 Cartridge Range for NT115, AN115 and NP115 Nano Tools

Ref.	Description	Image and dimensions	Suggested components	Compatible with
C115114	Chisel Cartridge 1.8 x 0.5 mm 0.071 x 0.020 in	(0.197) (0.197) (0.197) (0.197) (0.197) (0.197) (0.197) (0.197)	Package 0805 Through-hole	Stations: NASE, NANE, CDN Tools: NT115, AN115, NP115
C115214	Chisel Cartridge 1.8 x 0.5 mm S1 0.071 x 0.020 in	(0.197) (0.197) (0.000 × 11.00) (0.000 × 11.00) (0.000 × 11.00) (0.000 × 11.00)	Package 1206, 1210 Through-hole High-thermal performance	Stations: NASE, NANE, CDN Tools: NT115, AN115, NP115
C115223	Chisel Cartridge 2.4 x 0.6 mm 0.094 x 0.024 in	60.1977 (0.1977) (0.1977) (0.1977) (0.1977) (0.1977) (0.1977) (0.1977) (0.1977)	Package 0805 Through-hole High-thermal performance	Stations: NASE, NANE, CDN Tools: NT115, AN115, NP115
C115109	Bevel Cartridge Ø 0.6 mm Ø 0.024 in	(0.197) (0.197) (0.197) (0.197) (0.197)	Drag soldering SMD Through-hole	Stations: NASE, NANE, CDN Tools: NT115, AN115, NP115
C115127	Bevel Cartridge Ø 1 mm Ø 0.039 in	4.5 (0.177) (6000) (10)	Drag soldering SMD Through-hole	Stations: NASE, NANE, CDN Tools: NT115, AN115, NP115
C115128	Spoon Cartridge Ø 1 mm Ø 0.039 in	4.5 (0.1777) (6800 ° 0) (67)	Drag soldering SMD Through-hole	Stations: NASE, NANE, CDN Tools: NT115, AN115, NP115
C115126	Conical Cartridge Ø 0.1 mm S1 Ø 0.004 in	(0.197) (0.197) (0.000 0) (0.197)	Package 01005 Very fine pitch 0.4 mm QFP, IC	Stations: NASE, NANE, CDN Tools: NT115, AN115, NP115
C115101	Conical Cartridge Ø 0.1 mm Ø 0.004 in	5 (0.197)	Package 01005 Very fine pitch 0.4 mm QFP, IC	Stations: NASE, NANE, CDN Tools: NT115, AN115, NP115



# C115 Cartridge Range for NT115, AN115 and NP115 Nano Tools

Ref.	Description	Image and dimensions	Suggested components	Compatible with
C115103	Conical Cartridge Ø 0.3 mm S1 Ø 0.012 in	(0.197) (0.197) (0.000) (0.000) (0.000) (0.000)	Package 0201, 0402 Very fine pitch 0.65 mm QFP, IC	Stations: NASE, NANE, CDN Tools: NT115, AN115, NP115
C115106	Conical Cartridge Ø 0.5 mm Ø 0.020 in	(0.197) (0.197) (0.197) (0.197) (0.197)	Package 0603 QFP, IC	Stations: NASE, NANE, CDN Tools: NT115, AN115, NP115
C115107	Conical Cartridge Ø 0.8 mm Ø 0.031 in	5 (0.197) (1500'0 d) (160) (160)	General use	Stations: NASE, NANE, CDN Tools: NT115, AN115, NP115
C115124	Conical Bent Cartridge Ø 0.1 mm S1 Ø 0.004 in	4.5 (0.177)	Package 01005 Very fine pitch 0.4 mm QFP, IC	Stations: NASE, NANE, CDN Tools: NT115, AN115, NP115
C115118	Conical Bent Cartridge Ø 0.1 mm Ø 0.004 in	4.5 (0.177)	Package 01005 Very fine pitch 0.4 mm QFP, IC	Stations: NASE, NANE, CDN Tools: NT115, AN115, NP115
C115105	Conical Bent Cartridge Ø 0.3 mm Ø 0.012 in	4.5 (0.177)	Package 0201, 0402 Fine pitch 0.65 mm QFP, IC	Stations: NASE, NANE, CDN Tools: NT115, AN115, NP115
C115110	Conical Bent Cartridge Ø 0.5 mm Ø 0.020 in	4.5 (0.177)	Package 0603 QFP, IC	Stations: NASE, NANE, CDN Tools: NT115, AN115, NP115
C115120	Knife Cartridge 1 x 0.2 mm 0.039 x 0.008 in	50000 (0.197) mm (in)	Drag soldering SMD Package 0805 Through-hole	Stations: NASE, NANE, CDN Tools: NT115, AN115, NP115

# C115 Cartridge Range for NT115, AN115 and NP115 Nano Tools

	Ref.	Description	Image and dimensions	Suggested components	Compatible with
	C115112	Knife Cartridge 2.5 x 0.3 mm 0.098 x 0.012 in	6 (0.238) mm (in)	Drag soldering SMD SO, SOT Package 1210, 1812, 2010, 2512	Stations: NASE, NANE, CDN Tools: NT115, AN115, NP115
	C115212	Knife Cartridge 2.5 x 0.3 mm S1 0.098 x 0.012 in	(0.236) mm	Drag soldering SMD SO, SOT Package 1210, 1812, 2010, 2512 High-thermal performance	Stations: NASE, NANE, CDN Tools: NT115, AN115, NP115
	C115129	Knife Cartridge 2.8 x 0.2 mm 0.110 x 0.008 in	3.2 (0.126) (6.500) (6.500) (6.500) (6.500) (6.500)	IC, Difficult to reach	Stations: NASE, NANE, CDN Tools: NT115, AN115, NP115
98	C115131	Blade Cartridge 2 x 0.35 mm 0.079 x 0.014 in	4.5 (0.177) (***) (0.177) (***) (0.177) (0	LED SMD 2727, 1921, 1415	Stations: NASE, NANE, CDN Tools: NT115, AN115, NP115
	C115111	Blade Cartridge 3.5 x 0.7 mm 0.138 x 0.028 in	18800 (0.197) mm (an)	Package 1210, 1812 SO, SOT	Stations: NASE, NANE, CDN Tools: NT115, AN115, NP115
	C115211	Blade Cartridge 3.5 x 0.7 mm S1 0.138 x 0.028 in	5.5 (0.217)	Package 1210, 1812 SO, SOT High-thermal performance	Stations: NASE, NANE, CDN Tools: NT115, AN115, NP115
	C115132	Chip Components Cartridge 0.7 mm 0.028 in	5 (0.197) 0.4 (0.016) (0.016) (0.016) (0.016) (0.016) (0.016) (0.016) (0.016)	Package 0201	Stations: NASE, NANE, CDN Tools: NT115, AN115, NP115
	C115115	Conformal Coating Removal Steel Cartridge 1 mm 0.039 in	(0.236) (0.236	Stainless Steel Remove underfill encapsulants	Stations: NASE, NANE, CDN Tools: NT115, AN115, NP115



# C120 Cartridge Range for PA120 and AM120 Micro Tweezers

	Ref.	Description	Image and dimensions	Suggested components	Compatible with
S	C120001	Conical Bent Cartridge Ø 0.2 mm Ø 0.008 in	October 1	Package 0201, 0402	Stations: CP, DI, DDE, DME Tools: AM120, PA120
	C120002	Conical Bent Cartridge Ø 0.2 mm Ø 0.008 in	To the state of th	Package 0201, 0402	Stations: CP, DI, DDE, DME Tools: AM120, PA120
	C120902	Conical Bent Cartridge Ø 0.3 mm Ø 0.012 in	TO DESIGNATION OF THE PARTY OF	Package 0201, 0402 Fine pitch 0.65 mm QFP, IC	Stations: CP, DI, DDE, DME Tools: AM120, PA120
	C120006	Conical Bent Cartridge Ø 0.5 mm Ø 0.020 in	The state of the s	Package 0603 QFP, IC	Stations: CP, DI, DDE, DME Tools: AM120, PA120
	C120004	Conical Bent Cartridge Ø 0.7 mm S1 Ø 0.028 in	The state of the s	SMD capacitors QFP, IC Through-hole	Stations: CP, DI, DDE, DME Tools: AM120, PA120
	C120012	Conical Bent Cartridge Ø 0.7 mm S2 Ø 0.028 in	(0.197) TINNED  mm (in)	SMD capacitors QFP, IC Through-hole Tip with an extra tinned surface	Stations: CP, DI, DDE, DME Tools: AM120, PA120
	C120011	Chisel Bent Cartridge 0.6 x 0.3 mm 0.024 x 0.012 in	6.5 (0.256) (0.024 × 0.072)	Package 0603	Stations: CP, DI, DDE, DME Tools: AM120, PA120



# C120 Cartridge Range for PA120 and AM120 Micro Tweezers

Ref.	Description	Image and dimensions	Suggested components	Compatible with
C120013	Blade Cartridge 2 mm 0.079 in	(5) Walter (10.074) (10.074) (10.074) (10.074) (10.074)	LED SMD 2727, 1921, 1415	Stations: CP, DI, DDE, DME Tools: AM120, PA120
C120003	Blade Cartridge 3 mm 0.118 in	10 mm (a)	Package 1210, 1812 SO, SOT	Stations: CP, DI, DDE, DME Tools: AM120, PA120
C120007	Blade Cartridge 3.5 mm Right 0.138 in	C120007 C120008	Package 1210, 1812 SO, SOT	Stations: CP, DI, DDE, DME Tools: AM120, PA120
C120008	Blade Cartridge 3.5 mm Left 0.138 in	C120007 C120008	Package 1210, 1812 SO, SOT	Stations: CP, DI, DDE, DME Tools: AM120, PA120
C120005	Blade Cartridge 5 mm 0.197 in	(S) WHITE (S)	SO, SOT	Stations: CP, DI, DDE, DME Tools: AM120, PA120
C120009	Blade Cartridge 6 mm Right 0.236 in	C120010 C120009	SO, SOT	Stations: CP, DI, DDE, DME Tools: AM120, PA120
C120010	Blade Cartridge 6 mm Left 0.236 in	C120010 C120009 mm (in)	SO, SOT	Stations: CP, DI, DDE, DME Tools: AM120, PA120



# C210 Cartridge Range for T210, B·100 and B·500 Handles

Ref.	Description	Image and dimensions	Suggested components	Compatible with
C210020	Conical Cartridge Ø 0.1 mm Ø 0.004 in	(0.236) (0.236) (0.236)	Package 01005, 0201 Very fine pitch 0.4 mm QFP, IC	Stations: CDS, DI, DDE, DME, B-IRON 100 / 500 Tools: T210, T210P, T210N, B-100, B-500
C210009	Conical Cartridge Ø 0.2 mm Ø 0.008 in	600000 0000000000000000000000000000000	Package 01005, 0201 Very fine pitch 0.4mm QFP, IC	Stations: CDS, DI, DDE, DME, B-IRON 100 / 500 Tools: T210, T210P, T210N, B-100, B-500
C210016	Conical Cartridge Ø 0.3 mm S1 Ø 0.012 in	## (0.177)   (0.177)   (1.	Package 0201, 0402 Fine pitch 0.65 mm QFP, IC	Stations: CDS, DI, DDE, DME, B-IRON 100 / 500 Tools: T210, T210P, T210N, B-100, B-500
C210001	Conical Cartridge Ø 0.3 mm S2 Ø 0.012 in	4.6 (0.181)	Package 0201, 0402 Fine pitch 0.65 mm QFP, IC	Stations: CDS, DI, DDE, DME, B-IRON 100 / 500 Tools: T210, T210P, T210N, B-100, B-500
C210013	Conical Cartridge Ø 0.5 mm Ø 0.020 in	(0.236) (0.236) (0.200) (mm)	Package 0603 QFP, IC	Stations: CDS, DI, DDE, DME, B-IRON 100 / 500 Tools: T210, T210P, T210N, B-100, B-500
C210003	Conical Cartridge Ø 0.6 mm Ø 0.024 in	4.5 (0.177)	General use	Stations: CDS, DI, DDE, DME, B-IRON 100 / 500 Tools: T210, T210P, T210N, B-100, B-500
C210005	Conical Cartridge Ø 1 mm Ø 0.039 in	(6,177) (6,177) (6,177) (7)	General use	Stations: CDS, DI, DDE, DME, B-IRON 100 / 500 Tools: T210, T210P, T210N, B-100, B-500
C210002	Conical Bent Cartridge Ø 0.2 mm Ø 0.008 in	5.5 (0.217)	Package 0201, 0402	Stations: CDS, DI, DDE, DME, B-IRON 100 / 500 Tools: T210, T210P, T210N, B-100, B-500



# C210 Cartridge Range for T210, B·100 and B·500 Handles

	Ref.	Description	Image and dimensions	Suggested components	Compatible with
	C210010	Conical Bent Cartridge Ø 0.3 mm Ø 0.012 in	5.5 (0.217)	Package 0201, 0402 Fine pitch 0.65 mm QFP, IC	Stations: CDS, DI, DDE, DME, B-IRON 100 / 500 Tools: T210, T210P, T210N, B-100, B-500
	C210014	Conical Bent Cartridge Ø 0.5 mm Ø 0.020 in	5.5 (0.217)	Package 0603 QFP, IC	Stations: CDS, DI, DDE, DME, B-IRON 100 / 500 Tools: T210, T210P, T210N, B-100, B-500
	C210004	Conical Bent Cartridge Ø 0.7 mm Ø 0.028 in	5.5 (0.217)	General use	Stations: CDS, DI, DDE, DME, B-IRON 100 / 500 Tools: T210, T210P, T210N, B-100, B-500
	C210036	Bevel Cartridge Ø 0.6 mm Ø 0.024 in	4.6 (0.181) 900 900 (mm)	Drag Soldering General use	Stations: CDS, DI, DDE, DME, B-IRON 100 / 500 Tools: T210, T210P, T210N, B-100, B-500
	C210006	Bevel Cartridge Ø 1 mm Ø 0.039 in	(6.000 ) (7.	Drag Soldering General use	Stations: CDS, DI, DDE, DME, B-IRON 100 / 500 Tools: T210, T210P, T210N, B-100, B-500
	C210027	Bevel Cartridge Ø 1.5 mm Ø 0.059 in	(6.500 (c) (mm) (an)	Drag Soldering General use	Stations: CDS, DI, DDE, DME, B-IRON 100 / 500 Tools: T210, T210P, T210N, B-100, B-500
	C210031	Bevel Cartridge Ø 2 mm Ø 0.079 in	4.6 (0.181)	Drag Soldering General use	Stations: CDS, DI, DDE, DME, B-IRON 100 / 500 Tools: T210, T210P, T210N, B-100, B-500
	C210040	Bevel Cartridge Ø 2.9 mm Ø 0.114 in	11 (0.433)	Drag Soldering General use	Stations: CDS, DI, DDE, DME, B-IRON 100 / 500 Tools: T210, T210P, T210N, B-100, B-500
	C210028	Spoon Cartridge Ø 1 mm Ø 0.039 in	6600 0 mm (in)	Drag soldering	Stations: CDS, DI, DDE, DME, B-IRON 100 / 500 Tools: T210, T210P, T210N, B-100, B-500



# C210 Cartridge Range for T210, B·100 and B·500 Handles

Ref.	Description	Image and dimensions	Suggested components	Compatible with
C210029	Spoon Cartridge Ø 1.5 mm Ø 0.059 in	5.6 (0.220)	Drag soldering	Stations: CDS, DI, DDE, DME, B-IRON 100 / 500 Tools: T210, T210P, T210N, B-100, B-500
C210030	Spoon Cartridge Ø 2 mm Ø 0.079 in	\$600 \$600 \$600 \$600	Drag soldering	Stations: CDS, DI, DDE, DME, B-IRON 100 / 500 Tools: T210, T210P, T210N, B-100, B-500
C210038	Barrel Cartridge Ø 8 mm Ø 0.031 in	00000 00000 00000 00000 00000 00000 0000	Through- hole Cable soldering / desoldering	Stations: CDS, DI, DDE, DME, B-IRON 100 / 500 Tools: T210, T210P, T210N, B-100, B-500
C210019	Chisel Cartridge 0.2 x 0.1 mm 0.008 x 0.004 in	6 (0.236) 10 x 200 00 mm (in)	Package 01005, 0201 Very fine pitch 0.4 mm QFP, IC	Stations: CDS, DI, DDE, DME, B-IRON 100 / 500 Tools: T210, T210P, T210N, B-100, B-500
C210023	Chisel Cartridge 0.4 x 0.2 mm 0.016 x 0.008 in	6000 x x 0000 x 00000 x 0000 x 00000 x 0000 x 00000 x 0000 x 00000 x 0000 x 00000 x 0000 x 00000 x 0000 x 00000 x 0000 x 00000 x 0000 x 00000 x 0000 x 00000 x 0000 x 00000 x 0000 x 00000 x 0000 x 00000 x 0000 x 00000 x 0000 x 0000 x 0000 x 0000 x 0000 x 0000 x 00000 x 00000 x 00000 x 0000 x 00	Package 0402 Very fine pitch 0.65 mm QFP, IC	Stations: CDS, DI, DDE, DME, B-IRON 100 / 500 Tools: T210, T210P, T210N, B-100, B-500
C210021	Chisel Cartridge 0.6 x 0.3 mm 0.024 x 0.012 in	(0.197) + (0.197	Package 0603	Stations: CDS, DI, DDE, DME, B-IRON 100 / 500 Tools: T210, T210P, T210N, B-100, B-500
C210024	Chisel Cartridge 0.8 x 0.3 mm 0.032 x 0.012 in	5 (0.197) (6.197) (6.197) (7.197) (8.197) (8.197) (8.197) (8.197)	Package 0805 Through-hole	Stations: CDS, DI, DDE, DME, B-IRON 100 / 500 Tools: T210, T210P, T210N, B-100, B-500
C210022	Chisel Cartridge 1.3 x 0.4 mm 0.051 x 0.016 in	(0.118) (0.118) (0.00 × 1800 N (0.01) (0.01)	Package 0805 Through-hole	Stations: CDS, DI, DDE, DME, B-IRON 100 / 500 Tools: T210, T210P, T210N, B-100, B-500
C210008	Chisel Cartridge 1.3 x 0.6 mm 0.051 x 0.024 in	4.5 (0.177) (hazoro x 1500) 90 x 811	Package 0805 Through-hole	Stations: CDS, DI, DDE, DME, B-IRON 100 / 500 Tools: T210, T210P, T210N, B-100, B-500

# C210 Cartridge Range for T210, B·100 and B·500 Handles

Ref.	Description	Image and dimensions	Suggested components	Compatible with
C210007	Chisel Cartridge 2.3 x 0.7 mm 0.091 x 0.028 in	(0.158) (0.158) (0.200 x 1600) (0.158)	Package 0805 Through-hole	Stations: CDS, DI, DDE, DME, B·IRON 100 / 500 Tools: T210, T210P, T210N, B·100, B·500
C210039	Chisel Cartridge 2.9 x 0.7 mm 0.114 x 0.028 in	10.2 (0.402) (0.402) (0.402) (0.402) (0.402)	Package 0805 Through-hole	Stations: CDS, DI, DDE, DME, B-IRON 100 / 500 Tools: T210, T210P, T210N, B-100, B-500
C210017	Pin / Connector Cartridge Ø 0.7 mm Ø 0.028 in	6 (2.236) (4.5) (0.177) (8620 0 0)	Through-hole	Stations: CDS, DI, DDE, DME, B-IRON 100 / 500 Tools: T210, T210P, T210N, B-100, B-500
C210015	Pin / Connector Cartridge Ø 0.8 mm Ø 0.032 in	0.8 (0.236) (0.236) (0.236) (0.236) (0.236) (0.236)	Through-hole Coaxial connector	Stations: CDS, DI, DDE, DME, B-IRON 100 / 500 Tools: T210, T210P, T210N, B-100, B-500
C210025	Pin / Connector Cartridge Ø 1.1 mm Ø 0.043 in		Through-hole Coaxial connector	Stations: CDS, DI, DDE, DME, B-IRON 100 / 500 Tools: T210, T210P, T210N, B-100, B-500
C210012	Pin / Connector Cartridge Ø 1 mm Ø 0.039 in	0.197) 0.	Cables Connectors	Stations: CDS, DI, DDE, DME, B·IRON 100 / 500 Tools: T210, T210P, T210N, B·100, B·500
C210033	Knife Cartridge 2.5 x 0.3 mm 0.098 x 0.012 in	7.6 (0.259)	Drag soldering SMD SO, SOT Package 1210, 1812, 2010, 2512	Stations: CDS, DI, DDE, DME, B-IRON 100 / 500 Tools: T210, T210P, T210N, B-100, B-500
C210018	Knife Cartridge 3.4 x 0.3 mm 0.134 x 0.012 in	7.6 (0.299)	Drag soldering SMD SO, SOT Package 1210, 1812, 2010, 2512	Stations: CDS, DI, DDE, DME, B-IRON 100 / 500 Tools: T210, T210P, T210N, B-100, B-500
C210034	Conformal Coating Removal Steel Cartridge 1 x 0.1 mm 0.039 x 0.004 in	6.6 (0.260) (0.260) (0.260)	Stainless Steel Remove underfill encapsulants	Stations: CDS, DI, DDE, DME, B-IRON 100 / 500 Tools: T210, T210P, T210N, B-100, B-500



# C245 Cartridge Range

for **T245** General Purpose Handles

Ref.	Description	Image and dimensions	Suggested components	Compatible with
C245030	Conical Cartridge Ø 0.3 mm Ø 0.012 in	13.5 (0.531)	Package 0201, 0402 Fine pitch 0.65 mm QFP, IC	Stations: CDB, CDEB, DI, DDE, DME Tools: T245, T245G, T245P, T245N
C245032	Conical Cartridge Ø 0.4 mm Ø 0.016 in	11 (0.433) (0.433) (0.433) (0.433)	Package 0201, 0402 Fine pitch 0.65 mm QFP, IC	Stations: CDB, CDEB, DI, DDE, DME Tools: T245, T245G, T245P, T245N
C245036	Conical Cartridge Ø 0.5 mm S1 Ø 0.020 in	13.5 (0.532)	Package 0603 QFP, IC	Stations: CDB, CDEB, DI, DDE, DME Tools: T245, T245G, T245P, T245N
C245930	Conical Cartridge Ø 0.5 mm S2 Ø 0.020 in	13.5 (0.531)	Package 0603 QFP, IC	Stations: CDB, CDEB, DI, DDE, DME Tools: T245, T245G, T245P, T245N
C245001	Conical Cartridge Ø 0.6 mm Ø 0.024 in	9 (0.354) (b2000 @) (min)	Package 0603 QFP, IC	Stations: CDB, CDEB, DI, DDE, DME Tools: T245, T245G, T245P, T245N
C245937	Conical Cartridge Ø 0.6 mm HT Ø 0.024 in	7.5 (0.276) (7.5000 (0.276)	Package 0603 QFP, IC	Stations: CDB, CDEB, DI, DDE, DME Tools: T245, T245G, T245P, T245N
C245957	Conical Cartridge Ø 0.8 mm Ø 0.031 in	13.5 (0.531) (1800'0 (0.50) (0.50) (0.50)	Through-hole	Stations: CDB, CDEB, DI, DDE, DME Tools: T245, T245G, T245P, T245N



# C245 Cartridge Range for T245 General Purpose Handles

Ref.	Description	Image and dimensions	Suggested components	Compatible with
C245903	Conical Cartridge Ø 1 mm S1 Ø 0.040 in	10.5 (0.413)	General use	Stations: CDB, CDEB, DI, DDE, DME Tools: T245, T245G, T245P, T245N
C245041	Conical Cartridge Ø 1 mm S2 Ø 0.040 in	10.5 (0.413) Tinned	General use Tip with an extra tinned surface	Stations: CDB, CDEB, DI, DDE, DME Tools: T245, T245G, T245P, T245N
C245403	Conical Cartridge Ø 1 HT mm Ø 0.040 in	10.5 (0.413)	General use	Stations: CDB, CDEB, DI, DDE, DME Tools: T245, T245G, T245P, T245N
C245943	Conical Cartridge Ø 1.7 mm Ø 0.070 in	12 (0.472) (0.472) (0.472) (0.472) (0.472) (0.472)	General use	Stations: CDB, CDEB, DI, DDE, DME Tools: T245, T245G, T245P, T245N
C245933	Conical Cartridge Ø 2.2 mm Ø 0.090 in	12 (0.472)	General use	Stations: CDB, CDEB, DI, DDE, DME Tools: T245, T245G, T245P, T245N
C245107	Conical Cartridge Ø 3 mm HT Ø 0.118 in	12 (0.472)	General use	Stations: CDB, CDEB, DI, DDE, DME Tools: T245, T245G, T245P, T245N
C245034	Conical Bent Cartridge Ø 0.4 mm S1 Ø 0.016 in	(0.315) (0.315) (0.315) (0.315)	Package 0201, 0402 Fine pitch 0.65 mm QFP, IC	Stations: CDB, CDEB, DI, DDE, DME Tools: T245, T245G, T245P, T245N
C245029	Conical Bent Cartridge Ø 0.4 mm S2 Ø 0.016 in	9.5 (0.374)	Package 0201, 0402 Fine pitch 0.65 mm QFP, IC	Stations: CDB, CDEB, DI, DDE, DME Tools: T245, T245G, T245P, T245N

 $\sim$  2



Ref.	Description	Image and dimensions	Suggested components	Compatible with
C245126	Conical Bent Cartridge Ø 0.4 mm S3 Ø 0.016 in	16 (0.630)	Package 0201, 0402 Fine pitch 0.65 mm QFP, IC	Stations: CDB, CDEB, DI, DDE, DME Tools: T245, T245G, T245P, T245N
C245786	Conical Bent Cartridge Ø 0.4 mm S4 Ø 0.016 in	14 (0.551) (0.551) (0.551)	Package 0201, 0402 Fine pitch 0.65 mm QFP, IC	Stations: CDB, CDEB, DI, DDE, DME Tools: T245, T245G, T245P, T245N
C245929	Conical Bent Cartridge Ø 0.6 mm Ø 0.024 in	9.5 (0.374)	Package 0603 QFP, IC	Stations: CDB, CDEB, DI, DDE, DME Tools: T245, T245G, T245P, T245N
C245935	Conical Bent Cartridge Ø 0.8 mm Ø 0.031 in	13 (0.512)	Through-hole	Stations: CDB, CDEB, DI, DDE, DME Tools: T245, T245G, T245P, T245N
C245904	Conical Bent Cartridge Ø 1 mm Ø 0.039 in	9.5 (0.374) (in)	General use	Stations: CDB, CDEB, DI, DDE, DME Tools: T245, T245G, T245P, T245N
C245259	Conical Bent Cartridge Ø 1.5 mm Ø 0.059 in	11 (0.433) mm (in)	General use	Stations: CDB, CDEB, DI, DDE, DME Tools: T245, T245G, T245P, T245N
C245260	Conical Bent Cartridge Ø 2 mm HT Ø 0.079 in	10 (0.394)	General use	Stations: CDB, CDEB, DI, DDE, DME Tools: T245, T245G, T245P, T245N
C245627	Conical Bent Cartridge Ø 3 mm Ø 0.118 in	11.5 (0.453)	General use	Stations: CDB, CDEB, DI, DDE, DME Tools: T245, T245G, T245P, T245N

# C245 Cartridge Range for T245 General Purpose Handles

Ref.	Description	Image and dimensions	Suggested components	Compatible with
C245628	Conical Bent Cartridge Ø 4 mm HT Ø 0.157 in	11.5 (0.453)   mm (m)	General use	Stations: CDB, CDEB, DI, DDE, DME Tools: T245, T245G, T245P, T245N
C245731	Chisel Cartridge 0.6 x 0.3 mm 0.024 x 0.011 in	10.5 (0.413)	Package 0603	Stations: CDB, CDEB, DI, DDE, DME Tools: T245, T245G, T245P, T245N
C245773	Chisel Cartridge 0.8 x 0.3 mm 0.031 x 0.011 in	10 (0.394) (1.100 x x 1800) (1.100 x x 1800) (1.100 x x 1800) (1.100 x x 1800) (1.100 x x 1800)	Package 0805 Through-hole	Stations: CDB, CDEB, DI, DDE, DME Tools: T245, T245G, T245P, T245N
C245742	Chisel Cartridge 0.8 x 0.6 mm HT 0.032 x 0.024 in	90 x 8 200 0 mm ((n)	Package 0805 Through-hole	Stations: CDB, CDEB, DI, DDE, DME Tools: T245, T245G, T245P, T245N
C245170	Chisel Cartridge 1 x 0.5 mm 0.039 x 0.020 in	(0.319) (0.200 × 60000) ((in)	General use	Stations: CDB, CDEB, DI, DDE, DME Tools: T245, T245G, T245P, T245N
C245774	Chisel Cartridge 1.2 x 0.3 mm 0.047 x 0.012 in	10 (0.394)  GENERAL TO SEE THE	General use	Stations: CDB, CDEB, DI, DDE, DME Tools: T245, T245G, T245P, T245N
C245906	Chisel Cartridge 1.2 x 0.7 mm 0.047 x 0.027 in	10 (0.394) (0.394) (0.394) (0.394) (0.394)	General use	Stations: CDB, CDEB, DI, DDE, DME Tools: T245, T245G, T245P, T245N
C245406	Chisel Cartridge 1.2 x 0.7 mm HT 0.047 x 0.028 in	70.047 x 0.0200 (0.334) (0.334) (0.300) (0.300) (0.300)	General use	Stations: CDB, CDEB, DI, DDE, DME Tools: T245, T245G, T245P, T245N



Ref.	Description	Image and dimensions	Suggested components	Compatible with
C245768	Chisel Cartridge 1.5 x 0.3 mm 0.059 x 0.012 in	10 (0.394) (2110 70 X 65000) (E) X 65000) (E) X 65000)	General use	Stations: CDB, CDEB, DI, DDE, DME Tools: T245, T245G, T245P, T245N
C245171	Chisel Cartridge 1.8 x 0.5 mm 0.071 x 0.020 in	8.1 (0.319) (0.200 × 1.1.000) (0.319) (0.319) (0.319)	General use	Stations: CDB, CDEB, DI, DDE, DME Tools: T245, T245G, T245P, T245N
C245944	Chisel Cartridge 1.8 x 0.8 mm 0.070 x 0.031 in	13.5 (0.531) (0.531) (0.531) (0.531) (0.531) (0.531)	General use	Stations: CDB, CDEB, DI, DDE, DME Tools: T245, T245G, T245P, T245N
C245907	Chisel Cartridge 2.2 x 1 mm 0.087 x 0.039 in	10 (0.394) (0.394) (aso o x 2800) (aso o x 2800)	General use	Stations: CDB, CDEB, DI, DDE, DME Tools: T245, T245G, T245P, T245N
C245407	Chisel Cartridge 2.2 x 1 mm HT 0.087 x 0.039 in	10 (0.394) 1x 3 2 3 (0.394) mm ((n)	General use	Stations: CDB, CDEB, DI, DDE, DME Tools: T245, T245G, T245P, T245N
C245770	Chisel Cartridge 2.4 x 0.3 mm 0.094 x 0.012 in	8 (0.315) (8.000 × 5 000) (8.000 × 5 000) (8.000 × 5 000) (8.000 × 5 000)	General use	Stations: CDB, CDEB, DI, DDE, DME Tools: T245, T245G, T245P, T245N
C245759	Chisel Cartridge 2.4 x 0.5 mm HT 0.094 x 0.019 in	10 (0.334) (0.334) (0.334) (0.334)	General use	Stations: CDB, CDEB, DI, DDE, DME Tools: T245, T245G, T245P, T245N
C245741	Chisel Cartridge 2.4 x 0.6 mm HT 0.095 x 0.024 in	(h200 x 5000)	General use	Stations: CDB, CDEB, DI, DDE, DME Tools: T245, T245G, T245P, T245N

# C245 Cartridge Range for T245 General Purpose Handles

Ref.	Description	Image and dimensions	Suggested components	Compatible with
C245729	Chisel Cartridge 2.7 x 1 mm 0.106 x 0.039 in	10.5 (0.413) (6800 x 2010) (6800 x 2010) (6900 x 2010) (6900 x 2010) (6900 x 2010) (6900 x 2010) (7000 x 2010) (70	General use	Stations: CDB, CDEB, DI, DDE, DME Tools: T245, T245G, T245P, T245N
C245061	Chisel Cartridge 3 x 1 mm 0.118 x 0.039 in	15 (0.591) (6000 0 x 8 11 0) (6000 0 x 8 11 0)	General use	Stations: CDB, CDEB, DI, DDE, DME Tools: T245, T245G, T245P, T245N
C245911	Chisel Cartridge 3.2 x 1.2 mm 0.126 x 0.047 in	10 (0.394) (0.394) (0.394) (0.394) (0.394) (0.394)	General use	Stations: CDB, CDEB, DI, DDE, DME Tools: T245, T245G, T245P, T245N
C245775	Chisel Cartridge 3.2 x 1.2 mm S1 0.126 x 0.047 in	177 (0.669) 11 x 7 82 11 x 9 82 (in)	General use	Stations: CDB, CDEB, DI, DDE, DME Tools: T245, T245G, T245P, T245N
C245755	Chisel Cartridge 4 x 0.8 mm HT 0.157 x 0.031 in	10 (0.394) 1 (1800 0 x x x x x x x x x x x x x x x x x	General use	Stations: CDB, CDEB, DI, DDE, DME Tools: T245, T245G, T245P, T245N
C245756	Chisel Cartridge 4.8 x 1 mm HT 0.189 x 0.374 in	9.5 (0.374) (6800 × 8810) (600) (700	General use	Stations: CDB, CDEB, DI, DDE, DME Tools: T245, T245G, T245P, T245N
C245908	Chisel Cartridge 4.8 x 1.5 mm HT S1 0.189 x 0.059 in	7 (0.276) (0.276) (0.276) (0.276) (0.276)	General use	Stations: CDB, CDEB, DI, DDE, DME Tools: T245, T245G, T245P, T245N
C245708	Chisel Cartridge 4.8 x 1.5 mm HT S2 0.189 x 0.059 in	13.5 (0.531) \$1 x x 8 7 ((n))	General use	Stations: CDB, CDEB, DI, DDE, DME Tools: T245, T245G, T245P, T245N



Ref.	Description	Image and dimensions	Suggested components	Compatible with
C245967	Chisel Cartridge 5 x 1 mm HT 0.197 x 0.039 in	8.8 (0.346) 1 x x 2.61 (0) 1 x x 2.61 (0) 1 mm (in)	General use	Stations: CDB, CDEB, DI, DDE, DME Tools: T245, T245G, T245P, T245N
C245069	Chisel Cartridge 5 x 1.7 mm HT 0.197 x 0.067 in	7.55 (0.295) (1.2900 × x 10.000 × x 10.0000 × x 10.0000 × x 10.000 × x 10.0	General use	Stations: CDB, CDEB, DI, DDE, DME Tools: T245, T245G, T245P, T245N
C245966	Chisel Cartridge 6.6 x 1.8 mm HT 0.259 x 0.071 in	6 235 (0.235) (0.235) (1.100 × 8682 (0) (in)	General use	Stations: CDB, CDEB, DI, DDE, DME Tools: T245, T245G, T245P, T245N
C245962	Chisel Bent Cartridge 1.2 x 0.7 mm 0.047 x 0.027 in	9 (0.354) 10 (0.354) 10 (0.354)	General use	Stations: CDB, CDEB, DI, DDE, DME Tools: T245, T245G, T245P, T245N
C245963	Chisel Bent Cartridge 1.8 x 0.8 mm 0.071 x 0.031 in	12 (0.472) and is to the second of the secon	General use	Stations: CDB, CDEB, DI, DDE, DME Tools: T245, T245G, T245P, T245N
C245946	Chisel Bent Cartridge 2.2 x 1 mm 0.087 x 0.039 in	(0.354) (0.354) (0.354) (0.354) (0.354)	General use	Stations: CDB, CDEB, DI, DDE, DME Tools: T245, T245G, T245P, T245N
C245732	Chisel Bent Cartridge 3.2 x 1.5 mm 0.126 x 0.059 in	11.5 (0.453)	General use	Stations: CDB, CDEB, DI, DDE, DME Tools: T245, T245G, T245P, T245N
C245761	Chisel Bent Cartridge 3 x 1 mm 0.118 x 0.039 in	13 (0.512)	General use	Stations: CDB, CDEB, DI, DDE, DME Tools: T245, T245G, T245P, T245N

# C245 Cartridge Range for T245 General Purpose Handles

Ref.	Description	Image and dimensions	Suggested components	Compatible with
C245747	Bevel Cartridge Ø 0.6 mm Ø 0.024 in	13.5 (0.531) (0.531) (1.531) (1.531) (1.531)	Package 0603 Through-hole	Stations: CDB, CDEB, DI, DDE, DME Tools: T245, T245G, T245P, T245N
C245710	Bevel Cartridge Ø 1.2 mm Ø 0.047 in	12 (0.472)	Drag soldering Through-hole	Stations: CDB, CDEB, DI, DDE, DME Tools: T245, T245G, T245P, T245N
C245064	Bevel Cartridge Ø 1.3 mm Ø 0.051 in	9.5 (0.374)	Drag soldering Through-hole Hoof tip with reduced tinned surface, ideal for touch-up	Stations: CDB, CDEB, DI, DDE, DME Tools: T245, T245G, T245P, T245N
C245905	Bevel Cartridge Ø 1.5 mm Ø 0.059 in	9.5 (0.374)	Drag soldering Through-hole	Stations: CDB, CDEB, DI, DDE, DME Tools: T245, T245G, T245P, T245N
C245405	Bevel Cartridge Ø 1.5 mm HT Ø 0.059 in	9.5 (0.374)	Drag soldering Through-hole	Stations: CDB, CDEB, DI, DDE, DME Tools: T245, T245G, T245P, T245N
C245102	Bevel Cartridge Ø 2 mm Ø 0.079 in	9.5 (0.375)	Drag soldering Through-hole Hoof tip with reduced tinned surface, ideal for touch-up	Stations: CDB, CDEB, DI, DDE, DME Tools: T245, T245G, T245P, T245N
C245945	Bevel Cartridge Ø 2.2 mm Ø 0.087 in	10 (0.394) 10 (0.394) 10 (0.394)	Drag soldering Through-hole	Stations: CDB, CDEB, DI, DDE, DME Tools: T245, T245G, T245P, T245N
C245795	Bevel Cartridge Ø 2.5 mm L Ø 0.098 in	30.6 (1.205) 5 (0.197) (0.197) (in)	Drag soldering Through-hole	Stations: CDB, CDEB, DI, DDE, DME Tools: T245, T245G, T245P, T245N



Ref.	Description	Image and dimensions	Suggested components	Compatible with
C245784	Bevel Cartridge Ø 2.8 mm Ø 0.110 in	10 (0.394) 1 (0.157) 7INNED mm (in)	Drag soldering Through-hole	Stations: CDB, CDEB, DI, DDE, DME Tools: T245, T245G, T245P, T245N
C245793	Bevel Cartridge Ø 2.8 mm - 60° Ø 0.110 in - 60°	12 (0.472)	Drag soldering Through-hole	Stations: CDB, CDEB, DI, DDE, DME Tools: T245, T245G, T245P, T245N
C245912	Bevel Cartridge Ø 3 mm Ø 0.118 in	8 (0.315) 8 (0.315) 9 (0.315)	Drag soldering Through-hole	Stations: CDB, CDEB, DI, DDE, DME Tools: T245, T245G, T245P, T245N
C245056	Bevel Cartridge Ø 3.5 mm HT Ø 0.138 in	10.5 (0.413)	Drag soldering Through-hole	Stations: CDB, CDEB, DI, DDE, DME Tools: T245, T245G, T245P, T245N
C245797	Bevel Cartridge Ø 3.8 mm Ø 0.149 in	10.5 (0.413)	Hoof Tip with reduced tinned surface, ideal for touch-up	Stations: CDB, CDEB, DI, DDE, DME Tools: T245, T245G, T245P, T245N
C245951	Bevel Cartridge Ø 3.8 mm HT Ø 0.149 in	10.5 (0.413)	Drag soldering Through-hole	Stations: CDB, CDEB, DI, DDE, DME Tools: T245, T245G, T245P, T245N
C245766	Bevel Cartridge Ø 5 mm Ø 0.197 in	12 (0.472) (0.472) (0.472) (0.472) (0.472)	Wide area	Stations: CDB, CDEB, DI, DDE, DME Tools: T245, T245G, T245P, T245N
C245748	Bevel Bent Cartridge Ø 0.6 mm S1 Ø 0.024 in	13 (0.512) (0.512) (m)	Package 0603 Through-hole	Stations: CDB, CDEB, DI, DDE, DME Tools: T245, T245G, T245P, T245N

# C245 Cartridge Range for T245 General Purpose Handles

	Ref.	Description	Image and dimensions	Suggested components	Compatible with
8	C245749	Bevel Bent Cartridge Ø 0.6 mm S2 Ø 0.024 in	13 (0.512)	Package 0603 Through-hole	Stations: CDB, CDEB, DI, DDE, DME Tools: T245, T245G, T245P, T245N
	C245965	Spoon Cartridge Ø 1.9 mm Ø 0.075 in	13.5 (0.531)	Drag soldering	Stations: CDB, CDEB, DI, DDE, DME Tools: T245, T245G, T245P, T245N
	C245067	Spoon Cartridge Ø 2.3 mm Ø 0.091 in	11.5 (0.453) (0.453) (1.60 (0.453) (1.60 (0.453) (1.60 (0.453)	Drag soldering	Stations: CDB, CDEB, DI, DDE, DME Tools: T245, T245G, T245P, T245N
	C245931	Spoon Cartridge Ø 2.7 mm Ø 0.106 in	10 (0.394) (0.394) (0.394) (0.394)	Drag soldering	Stations: CDB, CDEB, DI, DDE, DME Tools: T245, T245G, T245P, T245N
	C245938	Spoon Cartridge Ø 3.8 mm Ø 0.149 in	10.5 (0.413)	Drag soldering	Stations: CDB, CDEB, DI, DDE, DME Tools: T245, T245G, T245P, T245N
	C245790	Barrel Cartridge Ø 0.8 mm Ø 0.031 in	25 (a) 7.6 (a) (a) (b) (a) (a) (a) (a) (a) (a) (a) (a) (a) (a	Through-hole Cable sold/desol	Stations: CDB, CDEB, DI, DDE, DME Tools: T245, T245G, T245P, T245N
	C245785	Barrel Cartridge Ø 1.5 mm Ø 0.059 in	(0.157) (0.157	Through-hole Cable sold/desol	Stations: CDB, CDEB, DI, DDE, DME Tools: T245, T245G, T245P, T245N
	C245763	Barrel Cartridge Ø 2.5 mm Ø 0.098 in	(%) (%) (%) (%) (%) (%) (%) (%) (%) (%)	Through-hole Cable sold/desol	Stations: CDB, CDEB, DI, DDE, DME Tools: T245, T245G, T245P, T245N



Ref.	Description	Image and dimensions	Suggested components	Compatible with
C245760	Barrel Cartridge Ø 3.5 mm Ø 0.138 in	(a) (b) (c) (c) (d) (d) (d) (d) (d) (d) (d) (d) (d) (d	Through-hole Cable sold/desol	Stations: CDB, CDEB, DI, DDE, DME Tools: T245, T245G, T245P, T245N
C245118	Pin / Wire Cartridge 0.4 mm 0.016 in	10 10 10 10 10 10 10 10 10 10	Through-hole Wire tinning	Stations: CDB, CDEB, DI, DDE, DME Tools: T245, T245G, T245P, T245N
C245117	Pin / Connector Cartridge Ø 1.4 mm Ø 0.055 in	1.5 (0.029) (0	Through-hole	Stations: CDB, CDEB, DI, DDE, DME Tools: T245, T245G, T245P, T245N
C245116	Pin / Connector Cartridge R. 1 mm R. 0.039 in	The arm of	Through-hole Coaxial connector	Stations: CDB, CDEB, DI, DDE, DME Tools: T245, T245G, T245P, T245N
C245122	Pin / Connector Cartridge 1.5 x 0.5 mm 0.059 x 0.019 in	13.5 (0.531) (6.100 × 6500) (6100 × 6500)	Cylinder parts	Stations: CDB, CDEB, DI, DDE, DME Tools: T245, T245G, T245P, T245N
C245762	Round Connector Cartridge R. 4.5 mm R. 0.177 in	R4.5	Cable sold/desol	Stations: CDB, CDEB, DI, DDE, DME Tools: T245, T245G, T245P, T245N
C245789	Knife Cartridge 3.8 x 0.3 mm 0.150 x 0.012 in	7000 10.6 (0.417) mm (in)	Drag soldering	Stations: CDB, CDEB, DI, DDE, DME Tools: T245, T245G, T245P, T245N
C245941	Knife Cartridge 6 x 0.3 mm 0.236 x 0.012 in	13.8 (0.543) mm (in)	Drag soldering	Stations: CDB, CDEB, DI, DDE, DME Tools: T245, T245G, T245P, T245N

# C245 Cartridge Range for T245 General Purpose Handles

Ref.	Description	Image and dimensions	Suggested components	Compatible with
C245940	Knife Cartridge 6.0 x 0.1 mm 0.236 x 0.118 in	13.8 (0.543)	Drag soldering	Stations: CDB, CDEB, DI, DDE, DME Tools: T245, T245G, T245P, T245N
C245939	Knife Cartridge 6.0 x 0.4 mm 0.236 x 0.016 in	13.5 (0.531)	Drag soldering	Stations: CDB, CDEB, DI, DDE, DME Tools: T245, T245G, T245P, T245N
C245765	Knife Cartridge 6.0 x 0.4 mm S1 0.236 x 0.016 in	13.5 (0.531) mm (in)	Drag soldering	Stations: CDB, CDEB, DI, DDE, DME Tools: T245, T245G, T245P, T245N
C245955	Knife Cartridge 13 x 0.5 mm 0.512 x 0.020 in	(0.650) (0.650) mm	Drag Soldering Connector desoldering	Stations: CDB, CDEB, DI, DDE, DME Tools: T245, T245G, T245P, T245N
C245728	Multipad Blade Cartridge 10.1 mm 0.398 in	10.1 (0.338) (mm (in)	Connector sold / desold	Stations: CDB, CDEB, DI, DDE, DME Tools: T245, T245G, T245P, T245N
C245799	Blade Cartridge 4.5 mm 0.177 in	9.5 (0.374)	Pad cleaning Connector desoldering	Stations: CDB, CDEB, DI, DDE, DME Tools: T245, T245G, T245P, T245N
C245730	Blade Cartridge 10 mm S2 0.394 in	(0.276) (0.276) (0.276) (0.276)	Pad cleaning Connector desoldering	Stations: CDB, CDEB, DI, DDE, DME Tools: T245, T245G, T245P, T245N
C245914	Blade Cartridge 10 mm S1 0.394 in	10 (0.394) (660'0) (660'0) (60) (60) (70) (70) (70) (70) (70) (70) (70) (7	Pad cleaning Connector desoldering	Stations: CDB, CDEB, DI, DDE, DME Tools: T245, T245G, T245P, T245N



	Ref.	Description	Image and dimensions	Suggested components	Compatible with
	C245752	Blade Cartridge 15 mm 0.591 in	10 (0.394) (0.087) (mm) (in)	Pad cleaning Connector desoldering	Stations: CDB, CDEB, DI, DDE, DME Tools: T245, T245G, T245P, T245N
	C245913	Blade Cartridge 21 mm 0.827 in	10 (0.394) (mm (in)	Pad cleaning Connector desoldering	Stations: CDB, CDEB, DI, DDE, DME Tools: T245, T245G, T245P, T245N
	C245949	Blade Cartridge 32 mm 1.260 in	10 (0.394) (0.394) (0.000) (0.000) (0.000) (0.000) (0.000)	Pad cleaning Connector desoldering	Stations: CDB, CDEB, DI, DDE, DME Tools: T245, T245G, T245P, T245N
	C245776	Blade Cartridge 37 mm 1.457 in	10 (0.394) 10 (0.394) 10 (0.394)	Pad cleaning Connector desoldering	Stations: CDB, CDEB, DI, DDE, DME Tools: T245, T245G, T245P, T245N
	C245792	Blade Cartridge 40 mm 1.575 in	10 (0.394) (0.0394) (0.0394) (0.0394)	Pad cleaning Connector desoldering	Stations: CDB, CDEB, DI, DDE, DME Tools: T245, T245G, T245P, T245N
TO	C245757	Chip Cartridge 1.25 mm 0.049 in	13.5 (0.531) (0.55) (0.055) (0.055) (0.055)	SMD resistors SMD capacitors	Stations: CDB, CDEB, DI, DDE, DME Tools: T245, T245G, T245P, T245N
	C245016	Chip Cartridge 1.9 mm 0.075 in	1.6 91 x 1.7 (0.063) 6.5 (0.256) (0.256)	SMD resistors SMD capacitors	Stations: CDB, CDEB, DI, DDE, DME Tools: T245, T245G, T245P, T245N
	C245758	Chip Cartridge 2 mm 0.079 in	14.5 (0.571) (0.571) (0.098) (0.098) (0.098) (0.098) (0.098)	SMD resistors SMD capacitors	Stations: CDB, CDEB, DI, DDE, DME Tools: T245, T245G, T245P, T245N

# C245 Cartridge Range for T245 General Purpose Handles

	Ref.	Description	Image and dimensions	Suggested components	Compatible with
TO TO	C245017	Chip Cartridge 2.3 mm S1 0.091 in	3 (0.118) (0.118) (0.118) (0.118)	SMD resistors SMD capacitors	Stations: CDB, CDEB, DI, DDE, DME Tools: T245, T245G, T245P, T245N
	C245150	Chip Cartridge 2.2 mm S2 0.087 in	(0.118) (0.118) (0.118) (0.118)	SMD resistors SMD capacitors	Stations: CDB, CDEB, DI, DDE, DME Tools: T245, T245G, T245P, T245N
	C245018	Chip Cartridge 3.4 mm 0.134 in	(1,100 x + ++++++++++++++++++++++++++++++++	SMD resistors SMD capacitors	Stations: CDB, CDEB, DI, DDE, DME Tools: T245, T245G, T245P, T245N
	C245019	Chip Cartridge 4.5 mm 0.177 in	2.5 (0.098) 5.5 (0.217) (181.0) (181.0) (181.0) (181.0) (181.0) (181.0) (181.0)	SMD resistors SMD capacitors	Stations: CDB, CDEB, DI, DDE, DME Tools: T245, T245G, T245P, T245N
	C245754	Drag Cartridge 0.75 mm 0.029 in	3 (0.118) (0.236) (0.236)	Drag soldering	Stations: CDB, CDEB, DI, DDE, DME Tools: T245, T245G, T245P, T245N
	C245751	Drag Cartridge 1.25 mm 0.049 in	6 1 1 1 1 1 1 1 1 1 1 1 1 1 1 1 1 1 1 1	Drag soldering	Stations: CDB, CDEB, DI, DDE, DME Tools: T245, T245G, T245P, T245N
	C245796	Drag Cartridge 2.2 x 0.75 mm 0.087 x 0.029 in	(0.276) (0.276) (0.276) (0.276) (0.276)	Drag soldering	Stations: CDB, CDEB, DI, DDE, DME Tools: T245, T245G, T245P, T245N
	C245248	Socket Cartridge 11.9 x 14.4 mm 0.469 x 0.571 in	N. OF CONTACT POSITIONS = 32	PLCC sockets	Stations: CDB, CDEB, DI, DDE, DME Tools: T245, T245G, T245P, T245N



Ref.	Description	Image and dimensions	Suggested components	Compatible with
C245247	Socket Cartridge 17 x 17 mm 0.669 x 0.669 in	N. OF CONTACT POSITIONS = 44	PLCC sockets	Stations: CDB, CDEB, DI, DDE, DME Tools: T245, T245G, T245P, T245N
C245SP01	Solder Pot Cartridge 15 x 18 mm 0.591 x 0.709 in	81 (0.591) (0.591) (0.591)	Tinning wires, Desoldering and Through-hole Multipin components	Stations: CDB, CDEB, DI, DDE, DME Tools: T245, T245G, T245P, T245N
C245163	Hollow Heat Staking Cartridge Ø 2.5 mm Ø 0.098 in	0.031) (1.00.00)	Chrome finish, design for plastic rivets	Stations: CDB, CDEB, DI, DDE, DME Tools: T245, T245G, T245P, T245N
C245688	Heat Staking Bend Cartridge Ø 3.2 mm Ø 0.125 in	9.5 (0.374) (8a r c c c c c c c c c c c c c c c c c c	Plastics	Stations: CDB, CDEB, DI, DDE, DME Tools: T245, T245G, T245P, T245N
C245166	Plastics Inox. Cartridge Ø 1.7 mm Ø 0.067 in	2 (0.079) (0.0	Plastics	Stations: CDB, CDEB, DI, DDE, DME Tools: T245, T245G, T245P, T245N
C245053	Heat Staking Cartridge Ø 3.8 mm Ø 0.149 in	3.5 (0.138) 0.9 (0.035) (0.035	Chrome finish, design for plastic rivets	Stations: CDB, CDEB, DI, DDE, DME Tools: T245, T245G, T245P, T245N
C245052	Heat Staking Cartridge Ø 4.9 mm Ø 0.193 in	4.5 (0.177) VOLUME V = 23mm <sup>3</sup> (in)	Chrome finish, design for plastic rivets	Stations: CDB, CDEB, DI, DDE, DME Tools: T245, T245G, T245P, T245N
C245054	Heat Staking Cartridge Ø 6.5 mm Ø 0.256 in	4.5 (0.177) 2.1 (0.083) RIVET VOLUME V = 39mm <sup>3</sup> (670 670 670 670 670 670 670 670 670 670	Chrome finish, design for plastic rivets	Stations: CDB, CDEB, DI, DDE, DME Tools: T245, T245G, T245P, T245N

# C245 Cartridge Range for T245 General Purpose Handles

Ref.	Description	Image and dimensions	Suggested components	Compatible with
C245143	Double Heat Staking Cartridge Ø 1.8 mm Ø 0.071 in	1.2 (0.047) RIVET VC.LIME VC.L	Chrome finish, design for plastic rivets	Stations: CDB, CDEB, DI, DDE, DME Tools: T245, T245G, T245P, T245N
C245798	Heat Staking Cartridge Ø 8 mm Ø 0.315 in	7 (0.276) 4 (0.157) 1 (0.1	Chrome finish, design for plastic rivets	Stations: CDB, CDEB, DI, DDE, DME Tools: T245, T245G, T245P, T245N
C245791	Heat Staking Cartridge Ø 9.8 mm Ø 0.386 in	7 (0.276) 4 (0.157) 1 (0.157) 2 (0.157) 1 (0.1	Chrome finish, design for plastic rivets	Stations: CDB, CDEB, DI, DDE, DME Tools: T245, T245G, T245P, T245N
C245312	Heat Staking Cartridge Ø 3.2 mm Ø 0.126 in	9.5 (0.374)	Plastics	Stations: CDB, CDEB, DI, DDE, DME Tools: T245, T245G, T245P, T245N
C245313	Cartridge for Plastics Ø 4.1 mm Ø 0.161 in	9.5 (0.374)	Plastics	Stations: CDB, CDEB, DI, DDE, DME Tools: T245, T245G, T245P, T245N
C245124	Cartridge for Plastics 4.25 x 2 mm 0.167 x 0.079 in	10.00 (10.000) (10.0000) (	Plastics	Stations: CDB, CDEB, DI, DDE, DME Tools: T245, T245G, T245P, T245N
C245123	Cartridge for Plastics 4 x 4 mm 0.157 in	12 (0.472)	Plastics	Stations: CDB, CDEB, DI, DDE, DME Tools: T245, T245G, T245P, T245N
C245168	Thermal Hole-Punch Cartridge for Plastic Ø 3.1 mm Ø 0.122 in	13.5 (0.531)  13.5 (0.531)  13.5 (0.531)	Plastics	Stations: CDB, CDEB, DI, DDE, DME Tools: T245, T245G, T245P, T245N
C245167	Thermal Hole-Punch Cartridge for Plastic Ø 2.1 mm Ø 0.083 in	13.5 (0.531)	Plastics	Stations: CDB, CDEB, DI, DDE, DME Tools: T245, T245G, T245P, T245N



Ref.	Description	Image and dimensions	Suggested components	Compatible with
C245311	Cartridge for Plastics 20 x 6 mm 0.787 x 0.256 in	6 0.25	Plastics	Stations: CDB, CDEB, DI, DDE, DME Tools: T245, T245G, T245P, T245N
C245109	Conformal Coating Removal Cartridge 4.3 x 0.1 mm 0.169 x 0.004 in	12.5 (0.492)	Remove underfill encapsulants	Stations: CDB, CDEB, DI, DDE, DME Tools: T245, T245G, T245P, T245N
C245138	Cutter Cartridge 12 mm 0.472 in	12 (0.472)	Plastic Rubber cutter	Stations: CDB, CDEB, DI, DDE, DME Tools: T245, T245G, T245P, T245N
C245121	Cutter Cartridge 13 mm 0.512 in	(a) (a) (b) (a) (a) (b) (a) (b) (a) (b) (a) (b) (b) (b) (b) (c) (c) (c) (c) (c) (c) (c) (c) (c) (c	Plastic Rubber cutter	Stations: CDB, CDEB, DI, DDE, DME Tools: T245, T245G, T245P, T245N
C245764	Fine Pitch Cartridge Ø 0.5 mm Ø 0.019 in	12 (0.472) (6.600 0) (7.000 0) (7.00	Package 0603 QFP, IC Fine pitch	Stations: CDB, CDEB, DI, DDE, DME Tools: T245, T245G, T245P, T245N
C245119	Conical Teflon Cartridge Ø 1 mm Ø 0.039 in	10.5 (0.413)	Plastics	Stations: CDB, CDEB, DI, DDE, DME Tools: T245, T245G, T245P, T245N
C245771	Bent Cartridge 1 x 0.1 mm 0.039 x 0.004 in	The state of the s	Cable soldering to connector Fine pitch	Stations: CDB, CDEB, DI, DDE, DME Tools: T245, T245G, T245P, T245N
C245772	Nickel Cartridge Ø 1.4 x 0.7 mm S1 Ø 0.055 x 0.028 in	10 (0.394) - (0.	HMP Soldering	Stations: CDB, CDEB, DI, DDE, DME Tools: T245, T245G, T245P, T245N
C245268	Pin/Wire Cartridge 1.5 mm 0.059 in	(6.591) (0.591) (mm)	Through-hole	Stations: CDB, CDEB, DI, DDE, DME Tools: T245, T245G, T245P, T245N

# C245 Cartridge Range for T245 General Purpose Handles

Ref.	Description	Image and dimensions	Suggested components	Compatible with
C245010	J-Lead Cartridge 4.4 x 1.8 mm 0.177 x 0.071 in	(0.339) (0.339) (0.339) (0.339) (0.339)	Drag Soldering J-lead	Stations: CDB, CDEB, DI, DDE, DME Tools: T245, T245G, T245P, T245N
C245009	S-Lead Cartridge 4.5 x 1.8 mm 0.177 x 0.071 in	7.5 9.16 9.16 1.10 1	Drag Soldering	Stations: CDB, CDEB, DI, DDE, DME Tools: T245, T245G, T245P, T245N
C245136	Micro Stick Switch Cartridge 7.1 x 6.5 mm 0.279 x 0.256 in	Micro Stick Switch Parasonic EVOWH	Micro Stick desoldering	Stations: CDB, CDEB, DI, DDE, DME Tools: T245, T245G, T245P, T245N

# C245L Longer Cartridge Range for T245 General Purpose Handles C245L Cartridges are 20mm longer for easier access to difficult-to-reach joints.

Ref.	Description	Image and dimensions	Suggested components	Compatible with
C245230	Conical Cartridge Ø 0.3 mm L Ø 0.012 in	13.5 (0.531)	General use	Stations: CDB, CDEB, DI, DDE, DME Tools: T245, T245G, T245P, T245N
C245201	Conical Cartridge Ø 0.6 mm L Ø 0.024 in	9 (0.354)	Package 0603 QFP, IC	Stations: CDB, CDEB, DI, DDE, DME Tools: T245, T245G, T245P, T245N
C245803	Conical Cartridge Ø 1 mm L Ø 0.040 in	10.5 (0.413)	General use	Stations: CDB, CDEB, DI, DDE, DME Tools: T245, T245G, T245P, T245N
C245234	Conical Bent Cartridge Ø 0.4 mm S1 L Ø 0.016 in	(0.315) (0.315) (mm (in)	Package 0201, 0402 Fine pitch 0.65 mm QFP, IC	Stations: CDB, CDEB, DI, DDE, DME Tools: T245, T245G, T245P, T245N



Ref.	Description	Image and dimensions	Suggested components	Compatible with
C245804	Conical Bent Cartridge Ø 1 mm L Ø 0.039 in	9.5 (0.374)	General use	Stations: CDB, CDEB, DI, DDE, DME Tools: T245, T245G, T245P, T245N
C245673	Chisel Cartridge 0.8 x 0.3 mm L 0.031 x 0.011 in	10 (0.394) (0.394) (1.1070 × 1.8000) (1.1070 × 1.8000) (1.1070 × 1.8000) (1.1070 × 1.8000)	Package 0805 Through-hole	Stations: CDB, CDEB, DI, DDE, DME Tools: T245, T245G, T245P, T245N
C245806	Chisel Cartridge 1.2 x 0.7 mm L 0.047 x 0.028 in	10 (0.394) 10 (0.394) 10 (0.394) 10 (0.394) 10 (0.394)	General use	Stations: CDB, CDEB, DI, DDE, DME Tools: T245, T245G, T245P, T245N
C245844	Chisel Cartridge 1.8 x 0.8 mm L 0.071 x 0.031 in	13.5 (0.531) (0.531) (mm (in)	General use	Stations: CDB, CDEB, DI, DDE, DME Tools: T245, T245G, T245P, T245N
C245807	Chisel Cartridge 2.2 x 1 mm L 0.087 x 0.039 in	10 (0.394) (0.394) (0.394) (in)	General use	Stations: CDB, CDEB, DI, DDE, DME Tools: T245, T245G, T245P, T245N
C245261	Chisel Cartridge 3 x 1 mm L 0.118 x 0.039 in	15 (0.591) 1 × 8 1	General use	Stations: CDB, CDEB, DI, DDE, DME Tools: T245, T245G, T245P, T245N
C245811	Chisel Cartridge 3.2 x 1.2 mm L 0.125 x 0.047 in	10 (0.394) (0.394) (mm (in)	General use	Stations: CDB, CDEB, DI, DDE, DME Tools: T245, T245G, T245P, T245N
C245808	Chisel Cartridge 4.8 x 1.5 mm HT L 0.189 x 0.059 in	(650.0 x 881.0) (650.0 x 881.0) (67) (67)	General use	Stations: CDB, CDEB, DI, DDE, DME Tools: T245, T245G, T245P, T245N

# C245L Longer Cartridge Range for T245 General Purpose Handles

				Suggested	
	Ref.	Description	Image and dimensions	components	Compatible with
	C245866	Chisel Cartridge 6.6 x 1.8 mm HT L 0.259 x 0.071 in	(0.235) (0.235) (1.100 x 8522 0) (1.100 x 8522 0) (1.100 x 8522 0) (1.100 x 8522 0)	General use	Stations: CDB, CDEB, DI, DDE, DME Tools: T245, T245G, T245P, T245N
	C245862	Chisel Bent Cartridge 1.2 x 0.7 mm L 0.047 x 0.028 in	O (0.354) TO (0.354) T	General use	Stations: CDB, CDEB, DI, DDE, DME Tools: T245, T245G, T245P, T245N
	C245863	Chisel Bent Cartridge 1.8 x 0.8 mm L 0.071 x 0.031 in	12 (0.472) 17 17 17 17 17 18 18 18 18 18 18 18 18 18 18 18 18 18	General use	Stations: CDB, CDEB, DI, DDE, DME Tools: T245, T245G, T245P, T245N
	C245846	Chisel Bent Cartridge 2.2 x 1 mm L 0.087 x 0.039 in	9 (0.354) (0.354) (0.354) (0.354)	General use	Stations: CDB, CDEB, DI, DDE, DME Tools: T245, T245G, T245P, T245N
8	C245845	Bevel Cartridge Ø 2.2 mm L Ø 0.087 in	10 (0.394)	Drag soldering Through-hole	Stations: CDB, CDEB, DI, DDE, DME Tools: T245, T245G, T245P, T245N
	C245812	Bevel Cartridge Ø 3 mm L Ø 0.118 in	(0.315) (0.315) (mm)	Drag soldering Through-hole	Stations: CDB, CDEB, DI, DDE, DME Tools: T245, T245G, T245P, T245N
	C245256	Bevel Cartridge Ø 3.5 mm HT L Ø 0.138 in	10.5 (0.413) (0.413) (0.413) (0.413)	Drag soldering Through-hole	Stations: CDB, CDEB, DI, DDE, DME Tools: T245, T245G, T245P, T245N
	C245301	Bevel Cartridge Ø 8.8 mm Ø 0.346 in	19.1 (0.751) (9860 (0.751) (0.751) (0.751)	Wide area	Stations: CDB, CDEB, DI, DDE, DME Tools: T245, T245G, T245P, T245N



	Ref.	Description	Image and dimensions	Suggested components	Compatible with
	C245662	Round Connector Cartridge R. 4.5 mm L R. 0.177 in	(0.238) (0.238) (0.238) (1.000 × 9820) (0.171) (1.000 × 9820) (0.171) (0.171) (1.000 × 9820) (0.171)	Cable sold/desol	Stations: CDB, CDEB, DI, DDE, DME Tools: T245, T245G, T245P, T245N
P	C245658	Chip Cartridge 2.0 mm L 0.078 in	14.5 (0.571) (0.098) (0.098) (0.098) (0.098)	SMD resistors SMD capacitors	Stations: CDB, CDEB, DI, DDE, DME Tools: T245, T245G, T245P, T245N
	C245654	Drag Cartridge 0.75 mm L 0.029 in	(6,236) (6,118) (6,236) (6,236) (7,118) (6,236) (7,118) (8,110) (7,118) (7,118) (7,118) (7,118) (7,118) (7,118) (7,118)	Drag soldering	Stations: CDB, CDEB, DI, DDE, DME Tools: T245, T245G, T245P, T245N
	C245651	Drag Cartridge 1.25 mm L 0.049 in	3 (0.118) (0.236) (0.236)	Drag soldering	Stations: CDB, CDEB, DI, DDE, DME Tools: T245, T245G, T245P, T245N
	C245667	Drag Cartridge 1.25 mm S1 L 0.049 in	0.118) 3 (0.118) 12 (0.472) mm (in)	Drag soldering	Stations: CDB, CDEB, DI, DDE, DME Tools: T245, T245G, T245P, T245N
	C245669	Drag Cartridge 1.25 mm S2 L 0.049 in	(0.197) (0.197) (0.472) (0.472) (0.472) (0.472)	Drag soldering	Stations: CDB, CDEB, DI, DDE, DME Tools: T245, T245G, T245P, T245N
	C245220	Tunnel Cartridge 5.4 × 6 mm 0.213 × 0.236 in	3 (0.118) 4.5 (0.177) 6.2 3 (0.177) 6.2 3 (0.177) 6.2 3 (0.177) 6.2 3 (0.177) 6.2 3 (0.177)	Dual in Line IC	Stations: CDB, CDEB, DI, DDE, DME Tools: T245, T245G, T245P, T245N
	C245250	Tunnel Cartridge 5.4 x 8 mm 0.213 x 0.315 in	3 (0.118) 4.5 (0.177) VS (0.177) VS (0.177) VS (0.177) VS (0.177) VS (0.177)	Dual in Line IC	Stations: CDB, CDEB, DI, DDE, DME Tools: T245, T245G, T245P, T245N

# C245L Longer Cartridge Range for T245 General Purpose Handles

Ref.	Description	Image and dimensions	Suggested	Compatible with
C245221	Tunnel Cartridge 5.4 x 10 mm 0.213 x 0.394 in	(0.118) 4.5 (0.177)	Dual in Line	Stations: CDB, CDEB, DI, DDE, DME Tools: T245, T245G, T245P, T245N
C245303	Tunnel Cartridge 6.5 x 6 mm 0.256 x 0.236 in	3 (0.118) 4.5 (0.177) (0.177) (0.250) (0.250) (0.100) (0.100)	Dual in Line IC	Stations: CDB, CDEB, DI, DDE, DME Tools: T245, T245G, T245P, T245N
C245222	Tunnel Cartridge 7.1 x 13 mm 0.279 x 0.512 in	3 (0.118) 4.5 (0.177) (0.177) (0.177) (0.178) (0.178) (0.178) (0.178) (0.178) (0.178) (0.178) (0.178) (0.178) (0.178)	Dual in Line IC	Stations: CDB, CDEB, DI, DDE, DME Tools: T245, T245G, T245P, T245N
C245306	Tunnel Cartridge 9.6 x 10 mm 0.378 x 0.394 in	3 (0.118) 4.5 (0.177) (0.378) (0.378) (0.378) (0.378) (0.378) (0.378)	Dual in Line IC	Stations: CDB, CDEB, DI, DDE, DME Tools: T245, T245G, T245P, T245N
C245305	Tunnel Cartridge 9.6 x 12 mm 0.378 x 0.472 in	3 (0.118) 4.5 (0.177) 9.55 6 20 (0.177) (0.177) (0.177) (0.177) (0.177) (0.177) (0.177) (0.177) (0.177) (0.177) (0.177)	Dual in Line IC	Stations: CDB, CDEB, DI, DDE, DME Tools: T245, T245G, T245P, T245N
C245304	Tunnel Cartridge 9.6 x 15 mm 0.378 x 0.591 in	3 (0.118) 4.5 (0.177) 4.5 (0.1	Dual in Line, IC	Stations: CDB, CDEB, DI, DDE, DME Tools: T245, T245G, T245P, T245N
C245215	Tunnel Cartridge 9.6 x 18 mm 0.378 x 0.709 in	3 (0.118) 4.5 (0.177) 9.55 (0.12) 9.55 (0.12) 9.55 (0.12) 9.55 (0.12) 9.55 (0.12) 9.55 (0.12)	Dual in Line IC	Stations: CDB, CDEB, DI, DDE, DME Tools: T245, T245G, T245P, T245N
C245226	Tunnel Cartridge 15.2 x 29 mm 0.598 x 1.142 in	3 (0.118) 4.5 (0.177) 152 (688) 152 (688) 152 (68)	Dual in Line IC	Stations: CDB, CDEB, DI, DDE, DME Tools: T245, T245G, T245P, T245N



Ref.	Description	Image and dimensions	Suggested components	Compatible with
C245223	QFP Cartridge 8.5 x 8.5 mm 0.335 x 0.335 in	01 0 0 0 0 0 0 0 0 0 0 0 0 0 0 0 0 0 0	QFP	Stations: CDB, CDEB, DI, DDE, DME Tools: T245, T245G, T245P, T245N
C245224	QFP Cartridge 12 x 12 mm 0.472 x 0.472 in	3 (0.118) 5 (0.197) 1288 (0.197) (0.197) (0.197)	QFP	Stations: CDB, CDEB, DI, DDE, DME Tools: T245, T245G, T245P, T245N
C245228	QFP Cartridge 12.4 x 15 mm 0.488 x 0.591 in	60.70 (0.117) 12.70 × (0.256) 12.65 (0.256) 12.65 (0.256) 12.65 (0.256)	QFP	Stations: CDB, CDEB, DI, DDE, DME Tools: T245, T245G, T245P, T245N
C245351	QFP Cartridge 12.3 x 12.3 mm 0.484 x 0.484 in	6.5 (0.216) 7.7 (0.303) 8.900 8.000 8.000 8.000 8.000 8.000 800 800	QFP	Stations: CDB, CDEB, DI, DDE, DME Tools: T245, T245G, T245P, T245N
C245315	QFP Cartridge 15 x 15 mm 0.591 x 0.591 in	3.5 (0.138) 6 (0.236) 10 10 10 10 10 10 10 10 10 10 10 10 10	QFP	Stations: CDB, CDEB, DI, DDE, DME Tools: T245, T245G, T245P, T245N
C245352	QFP Cartridge 15.4 x 15.4 mm 0.606 x 0.606 in	3.5 (0.381) 5.4 (0.213)	QFP	Stations: CDB, CDEB, DI, DDE, DME Tools: T245, T245G, T245P, T245N
C245227	QFP Cartridge 17.5 x 17.5 mm 0.689 x 0.689 in	5.5 (0.217) 7.5 (0.295)	QFP	Stations: CDB, CDEB, DI, DDE, DME Tools: T245, T245G, T245P, T245N
C245344	QFP Cartridge 26 x 26 mm 1.024 x 1.024 in	3.5 (0.138) 6 (0.236) 6 (0.236) 6 (0.236) 7 (0.138) 6 (0.236) 7 (0.138) 7 (0.138) 8 (0	QFP	Stations: CDB, CDEB, DI, DDE, DME Tools: T245, T245G, T245P, T245N

# C245E Extended Tip Life Cartridge Range for T245 General Purpose Handles C245E Cartridges have a reinforced protection on the tip that provides a longer life with a small reduction of thermal efficiency.

Ref.	Description	Image and dimensions	Suggested components	Compatible with
C245736E	Conical Cartridge Ø 1 mm Ø 0.039 in	(0.433) (0.433) (mso o o o o o o o o o o o o o o o o o o	General use	Stations: CDB, CDEB, DI, DDE, DME Tools: T245, T245G, T245P, T245N
C245909E	Conical Bent Cartridge Ø 1 mm Ø 0.039 in	9.5 (0.374) - mm (in)	General use	Stations: CDB, CDEB, DI, DDE, DME Tools: T245, T245G, T245P, T245N
C245629E	Conical Bent Cartridge Ø 4 mm Ø 0.157 in	11.5 (0.453)	General use	Stations: CDB, CDEB, DI, DDE, DME Tools: T245, T245G, T245P, T245N
C245159E	Chisel Cartridge 0.8 x 0.4 mm 0.031 x 0.016 in	10.8 (0.425) 10.00	General use	Stations: CDB, CDEB, DI, DDE, DME Tools: T245, T245G, T245P, T245N
C245158E	Chisel Cartridge 1.2 x 0.4 mm 0.047 x 0.016 in	10.8 (0.425)	General use	Stations: CDB, CDEB, DI, DDE, DME Tools: T245, T245G, T245P, T245N
C245160E	Chisel Cartridge 1.6 x 0.5 mm 0.063 x 0.020 in	10.8 1 (0.425) 1	General use	Stations: CDB, CDEB, DI, DDE, DME Tools: T245, T245G, T245P, T245N
C245155E	Chisel Cartridge 2.4 x 0.8 mm 0.094 x 0.031 in	7.4 [0.291] (10.29 4 8 0 0 0 0 0 0 0 0 0 0 0 0 0 0 0 0 0 0	General use	Stations: CDB, CDEB, DI, DDE, DME Tools: T245, T245G, T245P, T245N
C245735E	Chisel Cartridge 2.7 x 1 mm 0.106 x 0.039 in	(0.413) (0.413) (0.413) (0.413) (0.413) (0.413) (0.413)	General use	Stations: CDB, CDEB, DI, DDE, DME Tools: T245, T245G, T245P, T245N

# C245E Extended Tip Life Cartridge Range for T245 General Purpose Handles

Ref.	Description	Image and dimensions	Suggested components	Compatible with
C245161E	Chisel Cartridge 3.2 x 0.8 mm 0.126 x 0.031 in	(11 (0.433) - (0	General use	Stations: CDB, CDEB, DI, DDE, DME Tools: T245, T245G, T245P, T245N
C245070E	Chisel Cartridge 5 x 1.7 mm 0.197 x 0.067 in	7.5 1 (0.295) (0.295) (0.295)	General use	Stations: CDB, CDEB, DI, DDE, DME Tools: T245, T245G, T245P, T245N
C245968E	Chisel Cartridge 6.6 x 1.8 mm 0.260 x 0.071 in	(in)	General use	Stations: CDB, CDEB, DI, DDE, DME Tools: T245, T245G, T245P, T245N
C245156E	Bevel Cartridge Ø 2.4 mm Ø 0.094 in	12 (0.472) F 2 0 0.1	Drag soldering Through-hole	Stations: CDB, CDEB, DI, DDE, DME Tools: T245, T245G, T245P, T245N
C245354E	Bevel Cartridge Ø 3.5 mm L Ø 0.138 in	10.5 (0.413)	Drag soldering Through-hole	Stations: CDB, CDEB, DI, DDE, DME Tools: T245, T245G, T245P, T245N
C245952E	Bevel Cartridge Ø 3.8 mm Ø 0.149 in	10.8 (0.425)	Drag soldering Through-hole	Stations: CDB, CDEB, DI, DDE, DME Tools: T245, T245G, T245P, T245N
C245157E	Knife Cartridge 7.2 mm 0.283 in	14.9 (0.587)	Drag soldering Through-hole	Stations: CDB, CDEB, DI, DDE, DME Tools: T245, T245G, T245P, T245N



C250 Cartridge Range for ALE250 Auto-Feed Iron and AP250 Solder Feed Iron

Ref.	Description	Image and dimensions	Suggested components	Compatible with
C250420	Conical Bent Cartridge Ø 0.4 mm Ø 0.016 in	05 10 37 N	Package 0201, 0402 Fine pitch 0.65 mm QFP, IC	Stations: ALE, CA Tools: ALE250, AP250
C250401	Conical Bent Cartridge Ø 0.6 mm Ø 0.023 in	O STOLL MAN TO THE PART OF THE	Package 0603 QFP, IC	Stations: ALE, CA Tools: ALE250, AP250
C250402	Conical Bent Cartridge Ø 0.8 mm Ø 0.031 in	13 (0.512) (0.512) (0.512)	General use	Stations: ALE, CA Tools: ALE250, AP250
C250403	Conical Bent Cartridge Ø 1 mm Ø 0.039 in	9.7 0.382 2.203 mm (n)	General use	Stations: ALE, CA Tools: ALE250, AP250
C250409	Conical Bent Cartridge Ø 1.7 mm Ø 0.067 in	D. ASSO MINING TO THE PARTY OF	General use	Stations: ALE, CA Tools: ALE250, AP250
C250410	Conical Bent Cartridge Ø 2.2 mm Ø 0.087 in	TO ASSI	General use	Stations: ALE, CA Tools: ALE250, AP250
C250407	Chisel Cartridge 1.2 x 0.7 mm 0.047 x 0.028 in	To said the	General use	Stations: ALE, CA Tools: ALE250, AP250
C250408	Chisel Cartridge 2.2 x 1 mm S1 0.087 x 0.039 in	To sale the sale that the sale	General use	Stations: ALE, CA Tools: ALE250, AP250



# C250 Cartridge Range for ALE250 Auto-Feed Iron and AP250 Solder Feed Iron

Ref.	Description	Image and dimensions	Suggested components	Compatible with
C250413	Chisel Cartridge 2.2 x 1 mm S2 0.087 x 0.039 in	Rain mm ini	General use	Stations: ALE, CA Tools: ALE250, AP250
C250411	Chisel Cartridge 4.8 x 1.5 mm 0.189 x 0.059 in	Partie de la companya del companya del companya de la companya de	General use	Stations: ALE, CA Tools: ALE250, AP250
C250404	Chisel Bent Cartridge 1.2 x 0.7 mm 0.047 x 0.028 in	no.354	General use	Stations: ALE, CA Tools: ALE250, AP250
C250405	Chisel Bent Cartridge 1.8 x 0.8 mm 0.071 x 0.032 in	12 TO ATO TO THE TOTAL OF THE T	General use	Stations: ALE, CA Tools: ALE250, AP250
C250406	Chisel Bent Cartridge 2.2 x 1 mm 0.087 x 0.039 in	To 3547	General use	Stations: ALE, CA Tools: ALE250, AP250
C250418	Chisel Bent Cartridge 3.2 x 1.5 mm 0.126 x 0.059 in	OATO MAN	General use	Stations: ALE, CA Tools: ALE250, AP250
C250412	Chisel Bent Cartridge 4.8 x 1.5 mm 0.189 x 0.059 in	12 A O A SO O A	General use	Stations: ALE, CA Tools: ALE250, AP250
C250426	Bevel Cartridge Ø 1.3 mm Ø 0.051 in	e de la	Drag soldering Through-hole	Stations: ALE, CA Tools: ALE250, AP250
C250414	Bevel Cartridge Ø 2.2 mm Ø 0.087 in	mm (m)	Drag soldering Through-hole	Stations: ALE, CA Tools: ALE250, AP250

# C250 Cartridge Range for ALE250 Auto-Feed Iron and AP250 Solder Feed Iron

Ref.	Description	Image and dimensions	Suggested components	Compatible with
C250424	Bevel Cartridge Ø 3 mm Ø 0.118 in	Paris I	Drag soldering Through-hole	Stations: ALE, CA Tools: ALE250, AP250
C250415	Bevel Cartridge Ø 3.8 mm Ø 0.149 in	TO STATE OF THE PARTY OF THE PA	Drag soldering Through-hole	Stations: ALE, CA Tools: ALE250, AP250

# **C250E** Extended Tip Life Cartridge Range

for ALE250 Auto-Feed Iron and AP250 Solder Feed Iron

C250E Cartridges have a reinforced protection on the tip that provides a longer life with a small reduction of thermal efficiency.

	Ref.	Description	Image and dimensions	Suggested components	Compatible with
	C250428E	Conical Bent Cartridge Ø 1 mm Ø 0.039 in	0.5 mm (in)	Package 0201, 0402 Fine pitch 0.65 mm QFP, IC	Stations: ALE, CA Tools: ALE250, AP250
	C250427E	Conical Bent Cartridge Ø 4 mm Ø 0.157 in	11.5 0.453)	General use	Stations: ALE, CA Tools: ALE250, AP250
	C250432E	Chisel Cartridge 0.4 x 1.2 mm 0.016 x 0.047 in	10.8 (a)	General use	Stations: ALE, CA Tools: ALE250, AP250
8	C250433E	Bevel Cartridge Ø 2 mm Ø 0.079 in	10.8 0.425)	Drag soldering Through-hole	Stations: ALE, CA Tools: ALE250, AP250
	C250429E	Bevel Cartridge Ø 3.8 mm Ø 0.150 in	10.8 (A.29)	Drag soldering Through-hole	Stations: ALE, CA Tools: ALE250, AP250

 $^{18}$ 



# C420 Cartridge Range for AT420 and HT420 Thermal Tweezers

	Ref.	Description	Image and dimensions	Suggested components	Compatible with
	C420271	Chip Cartridge 1.5 mm 0.059 in	(6.000) (6.433) (7.600	SMD resistors SMD capacitors	Stations: DI, DDE, DME Tools: AT420, HT420
	C420287	Chip Cartridge 2 mm 0.079 in	(0.354) (0.354) (0.276) (0.076)	Customized	Stations: DI, DDE, DME Tools: AT420, HT420
	C420272	Chip Cartridge 2.6 mm 0.102 in	10.5 (0.413) (0.197) (0.197) (0.197)	SMD resistors SMD capacitors	Stations: DI, DDE, DME Tools: AT420, HT420
90	C420273	Blade Cartridge 4 mm 0.157 in	(iu) (iu)	Package 1210, 1812 SO, SOT DIP	Stations: DI, DDE, DME Tools: AT420, HT420
	C420274	Blade Cartridge 6 mm 0.236 in	na contraction of the contractio	DIP IC	Stations: DI, DDE, DME Tools: AT420, HT420
	C420275	Blade Cartridge 8 mm 0.315 in	(iv) (iv) (iv) (iv) (iv) (iv) (iv) (iv)	DIP IC	Stations: DI, DDE, DME Tools: AT420, HT420
	C420276	Blade Cartridge 10 mm 0.394 in	1.2 (0.394) (0.047) (0.047) (0.047)	DIP IC	Stations: DI, DDE, DME Tools: AT420, HT420



# C420 Cartridge Range for AT420 and HT420 Thermal Tweezers

Ref.	Description	Image and dimensions	Suggested components	Compatible with
C420277	Blade Cartridge 15 mm 0.591 in	1.2 (8)	DIP IC	Stations: DI, DDE, DME Tools: AT420, HT420
C420278	Blade Cartridge 20 mm 0.787 in	20 00.7877 (0.047)	DIP IC	Stations: DI, DDE, DME Tools: AT420, HT420
C420285	Blade Cartridge 22 mm 0.866 in	1.8 (U) 1.8 (U	DIP IC	Stations: DI, DDE, DME Tools: AT420, HT420
C420283	Blade Cartridge 50 mm 1.968 in	50 (1.968) 2.2 (0.087) mm (in)	Pad cleaning Connector desoldering	Stations: DI, DDE, DME Tools: AT420, HT420
C420279	QFP Cartridge 8 mm 0.315 in	8 (0.315) 8.2 (0.322) 8 8 mm (in)	QFP PLCC	Stations: DI, DDE, DME Tools: AT420, HT420
C420280	QFP Cartridge 11 mm 0.433 in	6.2 (0.322) mm (in)	QFP PLCC	Stations: DI, DDE, DME Tools: AT420, HT420
C420288	QFP Cartridge 14.5 mm 0.571 in	14.5 (0.571) (0.571) (0.571) (0.571) (1.50)	QFP PLCC	Stations: DI, DDE, DME Tools: AT420, HT420
C420286	"U" Shape Cartridge 15.6 x 14.3 mm 0.614 x 0.563 in	14.3 (0.563) (0.563) (0.717) (0.717) (0.717) (0.717) (0.717) (0.717)	Customized	Stations: DI, DDE, DME Tools: AT420, HT420

 $0 ag{5}$ 



# C470 Cartridge Range

for T470 HD Handles and HT470 HD Thermal Tweezers

Ref.	Description	Image and dimensions	Suggested components	Compatible with
C470001	Conical Cartridge Ø 1.7 mm Ø 0.067 in	12 (0.472)	General use	Station: HDE Tools: T470, T470S, T470F, T470M, T470Z, T470N
C470008	Conical Bent Cartridge Ø 3.5 mm Ø 0.138 in	14.5 (0.571)	General use	Station: HDE Tools: T470, T470S, T470F, T470M, T470Z, T470N
C470013	Chisel Cartridge 2 x 0.9 mm 0.079 x 0.035 in	13 (0.512) 600 x 64000 (in)	General use	Station: HDE Tools: T470, T470S, T470F, T470M, T470Z, T470N
C470036	Chisel Cartridge 2 x 1 mm 0.079 x 0.039 in	(6500 × 6400 0) mm (in)	General use	Station: HDE Tools: T470, T470S, T470F, T470M, T470Z, T470N
C470014	Chisel Cartridge 4 x 1.3 mm S1 0.157 x 0.051 in	(1500 x L510) (1500 x L510) (1600 mm (in)	General use	Station: HDE Tools: T470, T470S, T470F, T470M, T470Z, T470N
C470040	Chisel Cartridge 4 x 1.3 mm S2 0.157 x 0.051 in	28 (1.102) (1.102) mm (in)	General use	Station: HDE Tools: T470, T470S, T470F, T470M, T470Z, T470N
C470035	Chisel Cartridge 4 x 2.5 mm 0.157 x 0.098 in	10.5 (0.413) (0.413) (0.413) (0.413) (0.413) (0.413)	General use	Station: HDE Tools: T470, T470S, T470F, T470M, T470Z, T470N

# C470 Cartridge Range for T470 HD Handles and HT470 HD Thermal Tweezers

Ref.	Description	Image and dimensions	Suggested components	Compatible with
C470017	Chisel Cartridge 5 x 1.2 mm 0.197 x 0.047 in	13 (0.512) (0.512) (mm (in)	General use	Station: HDE Tools: T470, T470S, T470F, T470M, T470Z, T470N
C470009	Chisel Cartridge 5.5 x 1.5 mm 0.216 x 0.059 in	18.4 (0.724) (0.724) (0.734) (0.74) (0.74) (0.74)	General use Sheet metal	Station: HDE Tools: T470, T470S, T470F, T470M, T470Z, T470N
C470002	Chisel Cartridge 6 x 1.5 mm 0.236 x 0.059 in	10.4 (0.409) 91 x 982 0 (6.809) mm (in)	General use Sheet metal	Station: HDE Tools: T470, T470S, T470F, T470M, T470Z, T470N
C470015	Chisel Cartridge 6 x 1.7 mm 0.236 x 0.067 in	13 (0.512) (1.500 x x 0.0620) (in)	General use	Station: HDE Tools: T470, T470S, T470F, T470M, T470Z, T470N
C470004	Chisel Cartridge 7.5 x 1.5 mm 0.295 x 0.059 in	10.3 (0.406) (0.406) (0.406) (0.406)	General use Sheet metal	Station: HDE Tools: T470, T470S, T470F, T470M, T470Z, T470N
C470016	Chisel Cartridge 7.5 x 1.7 mm 0.295 x 0.067 in	13 (0.512) (0.512) (in)	General use	Station: HDE Tools: T470, T470S, T470F, T470M, T470Z, T470N
C470058	Chisel Cartridge 8 x 2.5 mm 0.315 x 0.098 in	16.5 (0.650) 97 × 9 (0.650) (in)	General use Sheet metal	Station: HDE Tools: T470, T470S, T470F, T470M, T470Z, T470N
C470039	Chisel Cartridge 8.5 x 2.5 mm 0.335 x 0.098 in	10.4 (0.409) 57.7 8 8 8 8 7 8 8 8 7 8 8 8 7 8 8 8 8 7 8 8 8 7 8 8 8 7 8 8 8 7 8 8 8 7 8 8 8 7 8 8 8 7 8 8 8 7 8 8 8 7 8 8 8 7 8	General use Sheet metal	Station: HDE Tools: T470, T470S, T470F, T470M, T470Z, T470N



# C470 Cartridge Range for T470 HD Handles and HT470 HD Thermal Tweezers

Ref.	Description	Image and dimensions	Suggested components	Compatible with
C470006	Chisel Cartridge 10 x 2.5 mm 0.394 x 0.098 in	10.4 (0.409) (860 0 x x kg; 0) (600 0 x kg; 0) (600 0 mm (60)	General use Sheet metal	Station: HDE Tools: T470, T470S, T470F, T470M, T470Z, T470N
C470021	Chisel Cartridge 12 x 4 mm 0.472 x 0.157 in	15 (0.591) 19 (0.748) 19 (0.748) 19 (0.748)	General use Sheet metal	Station: HDE Tools: T470, T470S, T470F, T470M, T470Z, T470N
C470007	Chisel Cartridge 15.5 x 2.5 mm 0.610 x 0.098 in	15 (0.591) (0.591) (0.00 x x 0.000) (0.00) (0.00) (0.00)	General use Sheet metal	Station: HDE Tools: T470, T470S, T470F, T470M, T470Z, T470N
C470067	Chisel Cartridge 15.5 X 2.5 mm 0.610 x 0.098 in	11.3 (0.445) (0.590) (0.590) (0.590) (0.590) (0.590) (0.590) (0.590)	General use Sheet metal	Station: HDE Tools: T470, T470S, T470F, T470M, T470Z, T470N, HT470
C470022	Chisel Cartridge 28 x 4 mm 1.102 x 0.157 in	15 (0.591) 15 (0.591) 15 (0.591) (in)	Sheet metal	Station: HDE Tools: T470, T470S, T470F, T470M, T470Z, T470N
C470034	Chisel Bent Cartridge 3.5 x 1.5 mm 0.138 x 0.059 in	18 (0.709) — — — — — — — — — — — — — — — — — — —	General use	Station: HDE Tools: T470, T470S, T470F, T470M, T470Z, T470N
C470018	Chisel Bent Cartridge 8.9 x 1.7 mm 0.350 x 0.067 in	23.5 (0.925)	General use Sheet metal	Station: HDE Tools: T470, T470S, T470F, T470M, T470Z, T470N
C470019	Bevel Cartridge Ø 3.5 mm Ø 0.138 in	14 (0.551) (88:10 (6) (6) (7) (7) (8) (8) (7) (8) (8) (8) (8) (8) (8) (8) (8) (8) (8	General use	Station: HDE Tools: T470, T470S, T470F, T470M, T470Z, T470N

# C470 Cartridges Range for T470 HD Handles and HT470 HD Thermal Tweezers

Ref.	Description	Image and dimensions	Suggested components	Compatible with
C470003	Bevel Cartridge Ø 7.5 mm Ø 0.295 in	(0.394) (0.394) (68870) (in)	General use Sheet metal	Station: HDE Tools: T470, T470S, T470F, T470M, T470Z, T470N
C470056	Bevel Cartridge Ø 10 mm Ø 0.394 in	12 (0.472) (1.0.472) (1.0.472) (1.0.472) (1.0.472)	Wide area Shield desoldering Sheet metal	Station: HDE Tools: T470, T470S, T470F, T470M, T470Z, T470N
C470028	Barrel Cartridge Ø 1.2 mm Ø 0.047 in	6 x 1.8 6 x 1.8 10.197 x 0.071) 10.197 x 0.071) 10.190 mm (iv)	Cable Through-hole	Station: HDE Tools: T470, T470S, T470F, T470M, T470Z, T470N
C470020	Barrel Cartridge Ø 2.4 mm Ø 0.094 in	35 (1.378) (1.378) (1.378) (1.378) (1.378) (1.378) (1.378)	Through-hole	Station: HDE Tools: T470, T470S, T470F, T470M, T470Z, T470N
C470048	Barrel Cartridge Ø 3.4 mm Ø 0.134 in	18 0 0 0 0 0 0 0 0 0 0 0 0 0 0 0 0 0 0 0	Cable Through-hole	Station: HDE Tools: T470, T470S, T470F, T470M, T470Z, T470N
C470033	Barrel Cartridge Ø 3.65 mm Ø 0.144 in	3.65 (0.18) 7.8.18 (0.275.8.0.07) (0.19) (0.19) (0.19) (0.19)	Cable Through-hole	Station: HDE Tools: T470, T470S, T470F, T470M, T470Z, T470N
C470055	Barrel Cartridge Ø 4 mm Ø 0.157 in	B, 20 12 VIEW A VIEW B (in)	Cable Through-hole	Station: HDE Tools: T470, T470S, T470F, T470M, T470Z, T470N
C470030	Barrel Cartridge Ø 5 mm Ø 0.197 in	6.1971 7.9 x 1.8 1.7 x 0.771 1.7 x 0.771	Cable Through-hole	Station: HDE Tools: T470, T470S, T470F, T470M, T470Z, T470N



# C470 Cartridges Range for T470 HD Handles and HT470 HD Thermal Tweezers

Ref.	Description	Image and dimensions	Suggested components	Compatible with
C470049	Barrel Cartridge Ø 5.2 mm Ø 0.205 in	The state of the s	Cable Through-hole	Station: HDE Tools: T470, T470S, T470F, T470M, T470Z, T470N
C470037	Barrel Cartridge Ø 8 mm Ø 0.315 in	(61.5.1.5) (61.5.	Cable Through-hole	Station: HDE Tools: T470, T470S, T470F, T470M, T470Z, T470N
C470041	Barrel Cartridge Ø 12.5 mm Ø 0.492 in	(0.354) mm (m)	Cable Through-hole	Station: HDE Tools: T470, T470S, T470F, T470M, T470Z, T470N
C470061	Knife Cartridge 10.6 mm 0.417 in	20.9 (0.823)	Drag Soldering	Station: HDE Tools: T470, T470S, T470F, T470M, T470Z, T470N
C470064	Blade Cartridge 10 mm 0.394 in	8 (800 U) (0.472) (64)	Pad cleaning Connector desoldering	Station: HDE Tools: T470, T470S, T470F, T470M, T470Z, T470N, HT470
C470059	Blade Cartridge 20 mm 0.787 in	20 00.000 00.0000 00.0000 00.0000 00.0000	Pad cleaning Connector desoldering	Station: HDE Tools: T470, T470S, T470F, T470M, T470Z, T470N, HT470
C470023	Blade Cartridge 32 mm 1.260 in	32 (0.084) (1.200) (2.14)	Pad cleaning Connector desoldering	Station: HDE Tools: T470, T470S, T470F, T470M, T470Z, T470N, HT470
C470063	Blade Cartridge 37 mm 1.457 in	37 (0.004) (0.004) (0.004)	Pad cleaning Connector desoldering	Station: HDE Tools: T470, T470S, T470F, T470M, T470Z, T470N, HT470

# C470 Cartridge Range for T470 HD Handles and HT470 HD Thermal Tweezers

Ref.	Description	Image and dimensions	Suggested components	Compatible with
C470046	Single Flat Cartridge 7.5 mm 0.295 in	10.276) 10.276) 10.276) 10.276) 10.276) 10.276) 10.276) 10.276) 10.276) 10.276) 10.276)	General use Sheet metal	Station: HDE Tools: T470, T470S, T470F, T470M, T470Z, T470N, HT470
C470050	Blade Cartridge Ø 3.8 mm Ø 0.150 in	2.5 (0.296) mm (nr)	Cable Connectors	Station: HDE Tools: T470, T470S, T470F, T470M, T470Z, T470N, HT470
C470043	Drag Cartridge 1.1 x 10 mm 0.043 x 0.394 in	1.9 (0.075) (0	Wire soldering	Station: HDE Tools: T470, T470S, T470F, T470M, T470Z, T470N
C470031	Pin/Connector Cartridge Ø 3.3 mm Ø 0.126 in	1.7 (0.067) (0.067) (0.067) (0.009) (0.009) (0.009) (0.009)	Cable Through-hole	Station: HDE Tools: T470, T470S, T470F, T470M, T470Z, T470N
C470045	Pin / Connector Cartridge Ø 3.5 mm Ø 0.138 in	25 (0.984) (0.984) (0.984) (0.984) (0.984) (0.984)	Through-hole Male connector	Station: HDE Tools: T470, T470S, T470F, T470M, T470Z, T470N
C470042	Pin/Connector Cartridge Ø 4.8 mm Ø 0.189 in	10.5 10.413) 7.5 10.295) 10.295) 10.295) 10.295) 10.394) 10.394) 10.5	Cable Through-hole	Station: HDE Tools: T470, T470S, T470F, T470M, T470Z, T470N, HT470
C470066	Pin/Connector Cartridge Ø 5.5 mm Ø 0.216 in	13.7 (0.539) 9.76 0 (0.650) (0	Cable Through-hole	Station: HDE Tools: T470, T470S, T470F, T470M, T470Z, T470N
C470065	Pin/Connector Cartridge Ø 8.5 mm Ø 0.335 in	12.7 (0.500) (0.970) (0.500) (0.500) (0.500) (0.500) (0.500) (0.500) (0.500)	Cable Through-hole	Station: HDE Tools: T470, T470S, T470F, T470M, T470Z, T470N



# C470 Cartridge Range for T470 HD Handles and HT470 HD Thermal Tweezers

Ref.	Description	Image and dimensions	Suggested components	Compatible with
C470012	Pin/Connector Cartridge R. 6 mm S1 R. 0.236 in	22 (0.866) 10 10 10 10 10 10 10 10 10 10 10 10 10	Cables Connectors	Station: HDE Tools: T470, T470S, T470F, T470M, T470Z, T470N
C470038	Pin/Connector Cartridge R. 6 mm S2 R. 0.236 in	22 (0.866) TINNED (8) 9 8 8 (8) 9 8	Wide area Cables Connectors	Station: HDE Tools: T470, T470S, T470F, T470M, T470Z, T470N
C470047	Pin/Connector Cartridge Ø 14 mm Ø 0.551 in	120° 14 (0 0.551) (0 0.472) (0 0.551) (0 0.472) (0 0.551) (0 0.472) (0 0.551) (0 0.472) (0 0.472) (0 0.472) (0 0.551) (0 0.472) (0 0.551) (0 0.472) (0 0.551) (0 0.472) (0 0.551	Cable Through-hole	Station: HDE Tools: T470, T470S, T470F, T470M, T470Z, T470N
C470010	Pin/Connector Cartridge R. 8 mm R. 0.315 in	11 (0.433)  R0 (0.433)  R0 (0.433)  R0 (0.433)  R0 (0.433)	Cables connectors	Station: HDE Tools: T470, T470S, T470F, T470M, T470Z, T470N
C470052	Pin/Connector Cartridge R. 8.5 mm R. 0.335 in	14 (0.551) (0.	Cables connectors	Station: HDE Tools: T470, T470S, T470F, T470M, T470Z, T470N
C470029	Pin/Connector Cartridge R. 31 mm R. 1.220 in	15.2 (0.596) (0.709) (0.709) (0.709) (0.709) (0.709) (0.709) (0.709)	Connectors	Station: HDE Tools: T470, T470S, T470F, T470M, T470Z, T470N
C470051	Faston Terminal Cartridge 21 mm 0.827 in	(n) (n) (n) (n)	Connectors	Station: HDE Tools: T470, T470S, T470F, T470M, T470Z, T470N
C470070	Faston Terminal Cartridge 21 mm 0.827 in	7.3 (0.287) (0.463) (0.463) (0.463) (0.463)	Connectors	Station: HDE Tools: T470, T470S, T470F, T470M, T470Z, T470N
C470044	RF Shield Removal Cartridge 10 x 15 mm 0.394 x 0.591 in	(1(887) x (0.197) (0.197) (mm) (m)	Shield desoldering Metal PCB Sheet metal	Station: HDE Tools: T470, T470S, T470F, T470M, T470Z, T470N

# C470 Cartridge Range for T470 HD Handles and HT470 HD Thermal Tweezers

Ref.	Description	Image and dimensions	Suggested components	Compatible with
C470057	RF Shield Removal Cartridge 20 x 30 mm 0.787 x 1.181 in	SS CI. ISIN MM (III)	Shield desoldering Metal PCB Sheet metal	Station: HDE Tools: T470, T470S, T470F, T470M, T470Z, T470N
C470005	RF Shield Removal Cartridge Ø 15 mm Ø 0.591 in	4.5 (0.177) 91 0 0 0 0 0 0 0 0 0 0 0 0 0 0 0 0 0 0 0	Shield desoldering Metal PCB Sheet metal	Station: HDE Tools: T470, T470S, T470F, T470M, T470Z, T470N
C470027	RF Shield Removal Cartridge 43 x 20 mm 1.693 x 0.787 in	20 0 0 mm (in)	Shield desoldering	Station: HDE Tools: T470, T470S, T470F, T470M, T470Z, T470N
C470SP01	Solder Pot Cartridge 15 x 18 mm 0.591 x 0.709 in	15 (0.591) 10.591) 10.591)	Tinnig wires Desoldering Through- hole Multipin components	Station: HDE Tools: T470, T470S, T470F, T470M, T470Z, T470N
C470SP42	Solder Pot Cartridge 40 x 40 mm 1.575 x 1.575 in	(1.575) (1.575) (1.575) (1.575) (1.575) (1.575)	Tinnig wires Desoldering Through- hole Multipin components	Station: HDE Tools: T470, T470S, T470F, T470M, T470Z, T470N
C470025	Heat Staking Cartridge Ø 1.7 mm Ø 0.067 in	12.3 (0.484)	Plastics	Station: HDE Tools: T470, T470S, T470F, T470M, T470Z, T470N
C470026	Heat Staking Cartridge Ø 3.5 mm Ø 0.138 in	14.6 (0.575) mm (in)	Plastics	Station: HDE Tools: T470, T470S, T470F, T470M, T470Z, T470N
C470032	Heat Staking Cartridge Ø 9 mm Ø 0.354 in	24 (0.945)	Plastics	Station: HDE Tools: T470, T470S, T470F, T470M, T470Z, T470N
C470011	Hook Cartridge Ø 4.2 mm Ø 0.165 in	0 4.2 (\$0.165)	Difficult to reach	Station: HDE Tools: T470, T470S, T470F, T470M, T470Z, T470N



# C360 Tip Range for DS360 Micro Desoldering Iron

C360 Tip Range for D5360 Micro Desoldering from					
	Ref.	Description	Image and dimensions	Suggested components	Compatible with
	C360001	Micro Desoldering Tip Ø 0.6 mm Ø 0.024 in	$\phi \max pin = \frac{0.4}{(0.016)} \frac{mm}{(in)}$	Through-hole Desoldering	Stations: CS, DI, DDE, DME Tool: DS360 Modules: MSE, MS
	C360002	Micro Desoldering Tip Ø 0.8 mm Ø 0.032 in	$\phi \max. pin = \frac{0.6}{(0.024)} \frac{mm}{(in)}$	Through-hole Desoldering	Stations: CS, DI, DDE, DME Tool: DS360 Modules: MSE, MS
	C360003	Micro Desoldering Tip Ø 1 mm Ø 0.039 in	$\phi$ max. pin = $\frac{0.8}{(0.032)}$ $\frac{mm}{(in)}$	Through-hole Desoldering	Stations: CS, DI, DDE, DME Tool: DS360 Modules: MSE, MS
	C360004	Micro Desoldering Tip Ø 1.2 mm Ø 0.047 in	$\phi \text{ max. pin} = \frac{1}{(0.039)} \frac{mm}{(in)}$	Through-hole Desoldering	Stations: CS, DI, DDE, DME Tool: DS360 Modules: MSE, MS
	C360007	Micro Desoldering Tip Ø 1.4 mm Ø 0.055 in	$\phi$ max. $pin = \frac{1.2}{(0.047)} \frac{mm}{(in)}$	Through-hole Desoldering	Stations: CS, DI, DDE, DME Tool: DS360 Modules: MSE, MS
	C360006	Micro Desoldering Tip Ø 1.5 mm Ø 0.059 in	$\phi \max. pin = \frac{1.3}{(0.051)} \frac{mm}{(in)}$	Through-hole Desoldering	Stations: CS, DI, DDE, DME Tool: DS360 Modules: MSE, MS
	C360011	Micro Desoldering Tip Ø 0.6 mm Pad Ø 0.024 in	The state of the s	Pad desoldering	Stations: CS, DI, DDE, DME Tool: DS360 Modules: MSE, MS



# C360 Tip Range for DS360 Micro Desoldering Iron

Ref.	Description	Image and dimensions	Suggested components	Compatible with
C360012	Micro Desoldering Tip Ø 0.8 mm Pad Ø 0.032 in	all	Pad desoldering	Stations: CS, DI, DDE, DME Tool: DS360 Modules: MSE, MS
C360013	Micro Desoldering Tip Ø 1 mm Pad Ø 0.039 in	The state of the s	Pad desoldering	Stations: CS, DI, DDE, DME Tool: DS360 Modules: MSE, MS
C360014	Micro Desoldering Tip Ø 1.2 mm Pad Ø 0.047 in	Solo line and the solo line an	Pad desoldering	Stations: CS, DI, DDE, DME Tool: DS360 Modules: MSE, MS



# C560 Tip Range for DR560 Desoldering Iron

Tip Hange for Briede Besoldering wert					
	Ref.	Description	Image and dimensions	Suggested components	Compatible with
	C560001	Desoldering Tip Ø 0.6 mm HT Ø 0.024 in	$\phi \text{ max. pin} = \frac{0.4}{(0.016)} \frac{mm}{(in)}$	Through-hole Desoldering	Stations: DI, DDE, DME Tool: DR560 Modules: MSE, MS
	C560014	Desoldering Tip Ø 0.8 mm Ø 0.032 in	$\phi \max. pin = \frac{0.6}{(0.024)} \qquad \frac{mm}{(in)}$	Through-hole Desoldering	Stations: DI, DDE, DME Tool: DR560 Modules: MSE, MS
	C560002	Desoldering Tip Ø 0.8 mm HT Ø 0.032 in	$\phi \max. pin = \frac{0.6}{(0.024)}$	Through-hole Desoldering	Stations: DI, DDE, DME Tool: DR560 Modules: MSE, MS
	C560003	Desoldering Tip Ø 1 mm Ø 0.039 in	$\phi \max. pin = \frac{0.8}{(0.032)} \frac{mm}{(in)}$	Through-hole Desoldering	Stations: DI, DDE, DME Tool: DR560 Modules: MSE, MS
	C560017	Desoldering Tip Ø 1.1 mm Ø 0.043 in	$\phi \max.pin = \frac{1.0}{(0.039)} \frac{mm}{(in)}$	Through-hole Desoldering	Stations: DI, DDE, DME Tool: DR560 Modules: MSE, MS
	C560004	Desoldering Tip Ø 1.3 x Ø 3.2 mm Ø 0.052 x Ø 0.126 in	$\phi \max pin = \frac{1.1}{(0.043)} \frac{mm}{(in)}$	Through-hole Desoldering	Stations: DI, DDE, DME Tool: DR560 Modules: MSE, MS
	C560009	Desoldering Tip Ø 1.3 x Ø 5 mm Ø 0.052 x Ø 0.197 in	$\phi \max. pin = \frac{1.1}{(0.043)} \frac{mm}{(in)}$	Through-hole Desoldering	Stations: DI, DDE, DME Tool: DR560 Modules: MSE, MS



# C560 Tip Range for DR560 Desoldering Iron

Ref.	Description	Image and dimensions	Suggested components	Compatible with
C560005	Desoldering Tip Ø 1.5 mm Ø 0.059 in	$\phi \max. pin = \frac{1.3}{(0.051)} \frac{mm}{(in)}$	Through-hole Desoldering	Stations: DI, DDE, DME Tool: DR560 Modules: MSE, MS
C560006	Desoldering Tip Ø 1.9 mm Ø 0.075 in	$\phi$ max. pin = $\frac{1.7}{(0.067)}$ $\frac{mm}{(in)}$	Through-hole Desoldering	Stations: DI, DDE, DME Tool: DR560 Modules: MSE, MS
C560018	Desoldering Tip Ø 2.2 mm Ø 0.087 in	$\phi \text{ max. pin} = \frac{2}{(0.079)} \frac{\text{mm}}{(\text{in})}$	Through-hole Desoldering	Stations: DI, DDE, DME Tool: DR560 Modules: MSE, MS
C560007	Desoldering Tip Ø 2.4 mm Ø 0.095 in	$\phi \text{ max. pin} = \frac{2.2}{(0.087)} \frac{mm}{(in)}$	Through-hole Desoldering	Stations: DI, DDE, DME Tool: DR560 Modules: MSE, MS
C560015	Desoldering Tip Ø 3 mm Ø 0.118 in	$\phi \text{ max. pin} = \frac{2.8}{(0.110)} \frac{\text{mm}}{(\text{in})}$	Through-hole Desoldering	Stations: DI, DDE, DME Tool: DR560 Modules: MSE, MS
C560011	Desoldering Tip Ø 0.6 mm HT Pad Ø 0.024 in	mm (in)	Pad desoldering	Stations: DI, DDE, DME Tool: DR560 Modules: MSE, MS
C560012	Desoldering Tip Ø 0.8 mm HT Pad Ø 0.032 in	mm (in)	Pad desoldering	Stations: DI, DDE, DME Tool: DR560 Modules: MSE, MS
C560013	Desoldering Tip Ø 1 mm Pad Ø 0.039 in	mm (in)	Pad desoldering	Stations: DI, DDE, DME Tool: DR560 Modules: MSE, MS

 $\epsilon_{0}$ 



# W140 Blade Cartridge Range for WS140 High-Temperature Precision Wire Stripper Tweezers

Ref.	Description	Image and dimensions	Suggested components	Compatible with
W14003F	Flat Blade Cartridges 3 mm 0.118 in	9 (0.354) mm (im)	Wire insulation stripping	Station: WSS Tool: WS140
W14005F	Flat Blade Cartridges 5 mm 0.197 in	10.5 (0.413) (mm (m)	Wire insulation stripping	Station: WSS Tool: WS140
W14012F	Flat Blade Cartridges 12 mm 0.472 in	A 12 (0.472) - VIEW A mm (in)	Wire insulation stripping	Station: WSS Tool: WS140
W14014G	Single-Hole Cartridges Solid Wire 14 AWG	STRANDED 16 (7 x 24) AWG SOLID 14 AWG  10.5 (0.413)	Wire insulation stripping	Station: WSS Tool: WS140
W14016G	Single-Hole Cartridges Solid Wire 16 AWG	STRANDED 18 (19 x 30) AWG SOLID 16 AWG  10.5 (0.354)	Wire insulation stripping	Station: WSS Tool: WS140
W14018G	Single-Hole Cartridges Solid Wire 18 AWG	20 (42 x 36) AWG STRANDED 20 (79 x 32) AWG 20 (7 x 28) AWG SOLID 18 AWG (0.354)	Wire insulation stripping	Station: WSS Tool: WS140
W14020G	Single-Hole Cartridges Solid Wire 20 AWG	STRANDED 22 (19 x 34) AWG SOLID 20 AWG  0 (1) (1) (1) (1) (1) (1) (1) (1) (1) (1)	Wire insulation stripping	Station: WSS Tool: WS140
W14022G	Single-Hole Cartridges Solid Wire 22 AWG	STRANDED 24 (19 x 36) AWG 24 (7 x 32) AWG SOLID 22 AWG  9 (0.354)	Wire insulation stripping	Station: WSS Tool: WS140



# W140 Blade Cartridge Range for WS140 High-Temperature Precision Wire Stripper Tweezers

	Ref.	Description	Image and dimensions	Suggested components	Compatible with
	W14024G	Single-Hole Cartridges Solid Wire 24 AWG	STRANDED 28: (19 × 38) AWG 30: (19 × 38) AWG SOLUD 24 AWG  18: 9 (0.334)	Wire insulation stripping	Station: WSS Tool: WS140
	W14026G	Single-Hole Cartridges Solid Wire 26 AWG	STRANDED 28 (19 + 40) AWG 57 (7 + 38) AWG SOLUD 25 AWG  9 (0.354)  10 (n)	Wire insulation stripping	Station: WSS Tool: WS140
	W14028G	Single-Hole Cartridges Solid Wire 28 AWG	STRANDED 30 (19 x 42) AWG SOLED 28 AWG  SOLED 28 AWG (5 0.01.9)  10 0.32  10 0.3549	Wire insulation stripping	Station: WSS Tool: WS140
	W14030G	Single-Hole Cartridges Solid Wire 30 AWG	STRANCED 32 179 x 461 AWG SOLIO 30 AWG  C 0.25 (7 0.019)  9 (0.354)	Wire insulation stripping	Station: WSS Tool: WS140
	W14032G	Single-Hole Cartridges Solid Wire 32 AWG	STRANDED 34 (7 x 42) AWG SOLIO 32 AWG  0 0.20 (6 0.009)  9 (9 0.354)	Wire insulation stripping	Station: WSS Tool: WS140
	W14034G	Single-Hole Cartridges Solid Wire 34 AWG	STRANDED) 36 (7 x 44) AWG SOLIO 34 AWG 0 0.16 (0 0.006) 9 (0.354)	Wire insulation stripping	Station: WSS Tool: WS140
	W14036G	Single-Hole Cartridges Solid Wire 36 AWG	SOLIO 38 AWG C 0.13 TC 0.0089	Wire insulation stripping	Station: WSS Tool: WS140
	W14037G	Single-Hole Cartridges Solid Wire 37 AWG	SOLIO 37 AWG  \$ 0.11  \$ 0.004  \$ 0.004  \$ 0.005	Wire insulation stripping	Station: WSS Tool: WS140
	W14038G	Single-Hole Cartridges Solid Wire 38 AWG	SOLIO 38 AWG    C 0.10   C 0.039   C	Wire insulation stripping	Station: WSS Tool: WS140
	W14040G	Single-Hole Cartridges Solid Wire 40 AWG	SOLID 40 AWO  \$\circ\$ 0.005  \[ \circ\$ 0.005  \]  \[ \circ\$ \frac{1}{(0.354)}   \qquad     \qquad        \qua	Wire insulation stripping	Station: WSS Tool: WS140



# W440 Blade Cartridge Range for WS440 High-Temperature Wire Stripper Tweezers

Ref.	Description	Image and dimensions	Suggested components	Compatible with
W440025	Flat Cartridges 12.5 mm	FLAT BLADE 97 (8.68 ) (0.614) mm (in)	Wire insulation stripping	Station: WSB Tool: WS440
W440021	Multi-Hole Cartridges Solid Wire 34 - 22 AWG	AWG mm  A B C D E F  15.6  (0.614)     mm (in)     STRANDED   SOLID   mm (in) (in)    A 36 (7 x 44) AWG 34 AWG 0.16 (0.0063)   B 32 (19 x 44) AWG 30 AWG 0.25 (0.0098)   C 30 (19 x 42) AWG 28 AWG 0.32 (0.0126)   D 28 (19 x 40) AWG 26 AWG 0.40 (0.0157)   E 26 (19 x 38) AWG 24 AWG 0.51 (0.0201)   F 24 (19 x 36) AWG 24 AWG 0.64 (0.0252)    F 24 (19 x 36) AWG 24 AWG 0.64 (0.0252)	Wire insulation stripping	Station: WSB Tool: WS440
W440023	Multi-Hole Cartridges Solid Wire 26 -16 AWG	AWG mm  A  B  C  D  E  F  15.6 (0.614)  STRANDED  SOLID  mm (in)  A 28 (19 x 40) AWG 27 (7 x 35) AWG  B 26 (19 x 36) AWG C  24 (19 x 36) AWG C  C 24 (19 x 36) AWG D 22 (19 x 34) AWG E 20 (42 x 36) AWG E 20 (7 x 28) AWG F 18 (19 x 30) AWG F 1	Wire insulation stripping	Station: WSB Tool: WS440

# Notes





