



Reference Guide

# **CD / SOLDERING STATION**

## **CONTENTS**

**CONTROL UNIT** 



CABLE COLLECTOR CC8193



**POWER CORD** 



SUPPLIED WITH CD-2SA



MANUAL



SUPPLIED WITH CD-2BA



MANUAL





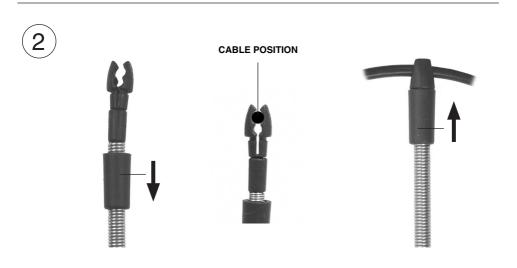
## **COMPLETE STATION**



## **CABLE COLLECTOR ASSEMBLY**



## **CABLE ASSEMBLY**





## **DOME RELEASE**





Use the cable collector for keeping workplace clear of cable



## METAL BRUSH

Use brush to clean tips and to eliminate oxidation for easy retinning

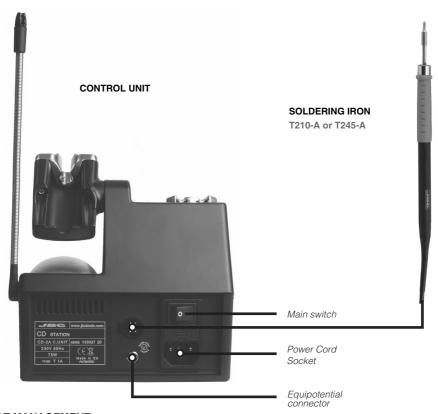


## **RUBBER BANDS**

Tap cartridge smoothly against bands to remove excess solder from tip



#### **INSTALLATION**



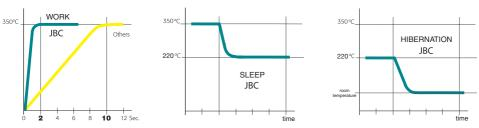
#### **HEAT MANAGEMENT**

JBC stations intelligently manage the tool temperature:

**Work mode:** When the tool is used, pre-set work temperature is 350° C.

**Sleep mode:** When the tool is in the stand, the temperature goes down to 220° C.

**Hibernation mode:** After longer periods of inactivity (pre-set i.e 30 minutes), the power is cut off and the tool cools down to room temperature.



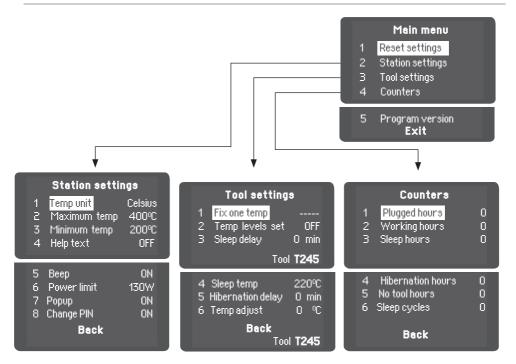
The advantage of this heat management is lifespan increase which ensure low cost of ownership.



#### WORKING



#### **SETTINGS**



**ORIGINAL PIN: 0105** 

#### **TECHNICAL SPECIFICATIONS**

- Temperature selection from 90 to 450°C (±5%).
- Power: 75W.
- Safety transformer, mains separator and double isolation, with temperature protection fuse.
- CD-2A 230V control unit. Input: 230V 50Hz. Output: 24V.
- CD-1A 120V control unit. Input: 120V 60Hz. Output: 24V.
- Total weight of unit: 2,6 Kg.
- Complies with CE standards on electrical safety, electromagnetic compatibility and ESD protected housing "skin effect".
- RoHS compliant.
- Equipotential connector and the tool tip are connected to station mains ground supply for ESD protection.



This product should not be thrown in the garbage.



#### **ENGLISH / WARRANTY**

JBC's 2 years warranty guarantees this equipment against all manufacturing defects, covering the replacement of defective parts and all necessary labour.

Warranty does not cover product wear due to use or mis-use.

In order for the warranty to be valid, equipment must be returned, postage paid, to the dealer where it was purchased enclosing this fully completed form.

SERIAL N`

STAMP OF DEALER

DATE OF PURCHASE