

www.jbctools.com INSTRUCTION MANUAL



T260 Pick & Place Handle

This manual corresponds to the following references:

T260-A

Packing List

The following items are included:



Pick & Place Handle 1 unit



Manual 1 unit Ref. 0028986



NS260

Straight Needles Set1 unit Ref. 0901546-

Ø 0.41 mm - 0025110 (x2) blue Ø 0.51 mm - 0025112 (x2) violet Ø 0.84 mm - 0025114 (x2) green



CU260 Cups Set 1 unit Ref. 0940163

Ø 4.3 mm -	0940112 (x2)
Ø7mm -	0940111 (x2)
Ø10mm -	0940110 (x2)



NB260

Bent Needles Set 1 unit Ref. 0861660 Ø 0.51 mm - 0025117 (x2) violet Ø 0.61 mm - 0025119 (x2) pink

Ø 0.84 mm - 0025121 (x2) green



Connections

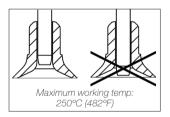
Choose the needle that best fits the component and the suction cup if needed.

Connected the tool to the station suction plug.



Working

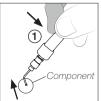
Needle



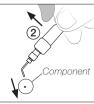
For a correct suction process insert the needle in the cup as shown in the picture.

Make sure the needle does not protrude from the cup.

Suction



Release



Suction Cup

> Once the suction is activated, cover the pen hole with your finger (1) and lift off the component. Lift your finger (2) from the pen hole to release the component.

Specifications

T260 Pick & Place Handle Ref.: T260-A

Total Net Weight:
Package Dimensions/Weight:
(L x W x H)

Complies with CE standards. ESD safe.

21 g / 0.046 lb 240 x 115 x 43 mm / 171 g 9.45 x 4.53 x 1.69 in / 0.377 lb



Warranty

JBC's 2 year warranty covers this equipment against all manufacturing defects, including the replacement of defective parts and labour.

Warranty does not cover product wear or misuse.

In order for the warranty to be valid, equipment must be returned, postage paid, to the dealer where it was purchased.



This product should not be thrown in the garbage.

In accordance with the European directive 2012/19/EU, electronic equipment at the end of its life must be collected and returned to an authorized recycling facility.



www.jbctools.com